Australian Ethical Emerging Companies Fund

Fund Profile - 31 March 2023



Australian Ethical is one of Australia's leading ethical fund managers. By investing responsibly in well-managed ethical companies, we deliver competitive financial performance to our clients and positive change to society and the environment. Since our inception in 1986, our Ethical Charter has guided all investment decisions and underpinned our business practices. Every year 10 per cent of our profits* are distributed to charitable organisations and social impact initiatives through The Australian Ethical Foundation.

Investment objective

To provide long-term growth by investing in small capitalisation companies that meet the Australian Ethical Charter.

Price information

Pricing Daily frequency:

Buy/Sell spread: 0.15%/0.15%

Fund facts

Fund size: \$15.27m Benchmark: S&P ASX Small Industrials Asset class: Equity Inception date: 30/06/2015 7 Years Minimum investment timeframe: Risk level: Very high

AU60AUG00267 ISIN code: APIR code: AUG0026AU

Distributions

Identifiers

Frequency: 2 30/06, 31/12 Dates:

Fees

1.69% Management costs - PDS:

Performance 20% fee:

\$1,000 Minimum initial investment: \$500 with a Regular investor plan

Additional 0.00% transactional and operational costs:

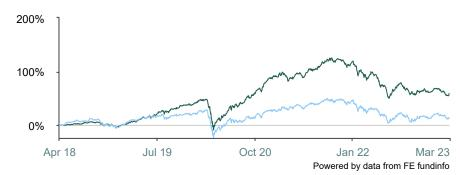
A full explanation of all the fees and costs that you may be charged for investing in the Fund is provided in the Fund's Product Disclosure Statements available from our website australianethical.com.au

*(after tax, before bonus expense)

Investment strategy

The opportunity to invest in a diversified portfolio of shares in small capitalisation companies on the basis of their social, environmental and financial credentials. The Fund utilises an active stock-picking management style with stocks selected for growth rather than income. All stocks are chosen on the basis of relative value where we deem the risks are being adequately priced.

Cumulative performance (as at 31/03/2023)



- Australian Ethical Emerging Companies
- S&P/ASX Small Indust.

Performance (as at 31/03/2023)

	1m	3m	6m	1y	3у	5у	10y	Since inception (ann.)
Fund	-2.9%	-1.4%	0.6%	-19.7%	15.6%	9.6%	-	11.2%
S&P/ASX Small Indust.	-3.0%	1.3%	8.0%	-12.8%	9.3%	2.6%	-	5.7%

Calendar Performance (as at end 2022)

	CY2022	CY2021	CY2020	CY2019	CY2018
Fund	-25.8%	14.4%	35.1%	44.7%	-2.4%
S&P/ASX Small Indust.	-21.8%	13.7%	5.9%	24.5%	-6.5%

Source: FE fundinfo.

Total returns are calculated using the sell (exit) price, net of management fees and gross of tax as if distributions of income have been reinvested at the actual distribution reinvestment price. The actual returns received by an investor will depend on the timing, buy and exit prices of individual transactions. Return of capital and the performance of your investment in the fund are not guaranteed. Past performance is not a reliable indicator of future performance. Figures showing a period of less than one year have not been adjusted to show an annual total return. Figures for periods of greater than one year are on a per annum compound basis. The current benchmark may not have been the benchmark over all periods shown in the above chart and tables. The calculation of the benchmark performance links the performance of previous benchmarks and the current benchmark over the relevant time periods.

Australian Ethical Emerging Companies Fund

Fund Profile - 31 March 2023



Top 10	
CONTACT ENERGY LTD	4.6%
MERIDIAN ENERGY LIMITED -PARTIAL PAID SHARE	3.6%
DOMAIN HOLDINGS AUSTRALIA LIMITED	3.2%
AUSSIE BROADBAND PTY LTD	3.2%
MERCURY NZ LTD	3.2%
NUIX LTD	3.2%
CAPITOL HEALTH LTD	2.8%
GENTRACK GROUP LTD	2.7%
MACH7 TECHNOLOGIES LTD	2.6%
MACQUARIE TELECOM GROUP LTD ORD F/PD DS	2.6%

Ratings and awards

RIAA

Certification:



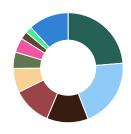
CERTIFIED BY RIAA

Why invest ethically?

Portfolio diversification: Diversify your portfolio by investing in companies and sectors not well covered by other fund managers and brokers. Help build a better world: Invest in the new, low-carbon economy, fund medical and technology breakthroughs, efficient transport and more. Promote human rights: We strive to avoid any investment in companies involved in the poor treatment of asylum seekers or the exploitation of workers through poor working conditions.

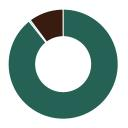
Sector allocation





Asset allocation

Australian & NZ Small Cap	89.3%
Australian & NZ Large Cap	0.5%
Cash	10.2%



Commentary

Despite the ongoing conflict in Ukraine, persistent inflation and the collapse of 3 banks in the US and Credit Suisse in Europe, equity markets rallied through the quarter. The MSCI World rose 7.0% over the March quarter in local currency terms with the S&P 500, MSCI Europe and the Nikkei all up by between 7-8%. The tech heavy NASDAQ composite index was up 16.8%, having fallen by 33.1% in the 2022 calendar year. The recovery in equity markets appears to be driven by an expectation that interest rates are nearing their peak, and that Central Banks will manage to avoid a deep recession. The rebound in equities contrasted with the story being told in bond markets with the banking crisis signalling to bond investors a greater risk of something breaking in the economy.

The Emerging Companies Fund (Wholesale) fell 1.3% net of fees in the quarter ended 31 March 2023, underperforming its benchmark which rose 1.3%. Over the last quarter, global inflation numbers have moderated resulting in forward-looking central bank interest rate expectations falling. This is a very positive development for investors, albeit the jury is still out on how long it will take to get inflation really under control. The Fund has a small-cap strategy with investments spread across small and microcap companies in Australia and New Zealand. The underperformance is attributed to being significantly underweight in Consumer Discretionary stocks with travel related stocks performing very strongly. At a sector level, Healthcare and Information Technology detracted from performance, while holding a zero weighting in real-estate was a positive contributor. The Fund cash position remains elevated, and we are looking to opportunistically deploy this capital.

Need Help?

Contact us Monday-Friday on:
T 1800 021 227
F 02 9252 1987
E investors@australianethical.com.au
W australianethical.com.au
Australian Ethical Investment Ltd
c/o Boardroom Pty Ltd
GPO Box 3993
Sydney NSW 2001

Australian Ethical Investment Ltd (ABN 47 003 188 930, AFSL 229949) is the Responsible Entity of the Australian Ethical managed funds. This information is of a general nature and is not intended to provide you with financial advice or take into account your personal objectives, financial situation or needs. Before acting on the information, consider its appropriateness to your circumstances and read the Financial Services Guide (FSG) and relevant product disclosure statement (PDS) and target market determination (TMD) available at www.australianethical.com.au/managedfunds/pds. You may wish to seek independent financial advice from a licensed financial adviser before making an investment decision. The performance of your investment in the Australian Ethical is not guaranteed; past performance is not a reliable indicator of future performance. The information contained in this document is believed to be accurate at the time of compilation.

Where MSCI data is used, data is the property of MSCI. No use or distribution without written consent. Data provided "as is" without any warranties. MSCI assumes no liability for or in connection with the data. For full MSCI and RIAA disclaimer, please see https://www.australianethical.com.au/sources/