## Australian Ethical International Shares Fund (Wholesale)

Fund Profile - 28 February 2023

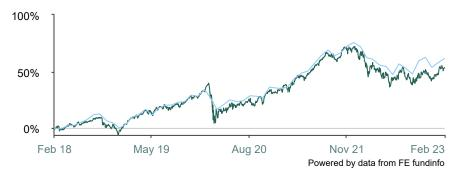
Australian Ethical is one of Australia's leading ethical fund managers. By investing responsibly in well-managed ethical companies, we deliver competitive financial performance to our clients and positive change to society and the environment. Since our inception in 1986, our Ethical Charter has guided all investment decisions and underpinned our business practices. Every year 10 per cent of our profits\* are distributed to charitable organisations and social impact initiatives through The Australian Ethical Foundation.

#### Investment objective

#### Investment strategy

The opportunity to invest in a diversified portfolio of companies listed on international stock exchanges, which meet the Australian Ethical Charter.

#### Cumulative performance (as at 28/02/2023)



Australian Ethical International Shares

Composite Benchmark\*\*

#### Performance (as at 28/02/2023)

	1m	3m	6m	1y	Зу	5у	10y	Since inception (ann.)
Fund	2.3%	0.8%	6.2%	-2.1%	6.4%	8.9%	-	8.8%
Composite Benchmark**	2.1%	-0.7%	5.7%	-0.5%	8.3%	10.1%	-	9.7%

#### Calendar Performance (as at end 2022)

	CY2022	CY2021	CY2020	CY2019	CY2018
Fund	-16.1%	29.9%	3.9%	28.6%	-1.7%
Composite Benchmark**	-12.5%	29.6%	5.7%	28.0%	1.5%

Source: FE fundinfo.

Total returns are calculated using the sell (exit) price, net of management fees and gross of tax as if distributions of income have been reinvested at the actual distribution reinvestment price. The actual returns received by an investor will depend on the timing, buy and exit prices of individual transactions. Return of capital and the performance of your investment in the fund are not guaranteed. Past performance is not a reliable indicator of future performance. Figures showing a period of less than one year have not been adjusted to show an annual total return. Figures for periods of greater than one year are on a per annum compound basis. The current benchmark may not have been the benchmark over all periods shown in the above chart and tables. The calculation of the benchmark performance links the performance of previous benchmarks and the current benchmark over the relevant time periods.

To provide long-term growth through investment in international companies which meet the Australian Ethical Charter.

#### **Price information**

Pricing frequency:	Daily
Buy/Sell spread:	0.05%/0.05%
Fund facts	
Fund size:	\$89.09m
Benchmark:	Australian Ethical International Shares Composite
Asset class:	Equity
Inception date:	30/06/2015
Minimum investment timeframe:	7 Years
Risk level:	High
Identifiers	
ISIN code:	AU60AUG00259
APIR code:	AUG0025AU
Distributions	
Frequency:	2
Dates:	30/06, 31/12
Fees	
Management costs - PDS:	0.59%
Minimum initial investment:	\$25,000
Additional transactional and operational costs:	0.02%

A full explanation of all the fees and costs that you may be charged for investing in the Fund is provided in the Fund's Product Disclosure Statements available from our website australianethical.com.au

\*(after tax, before bonus expense)

\*\*The Benchmark was the MSCI Global Climate index from inception to 1 July 2016 and is the MSCI World ex Australia index thereafter. ustralian A

# Australian Ethical International Shares Fund (Wholesale)

Fund Profile - 28 February 2023

Тор	10

APPLE INC	5.0%
MICROSOFT CORP	3.6%
ALPHABET INC-CL A	2.2%
MASTERCARD INC CLASS A	1.4%
MANULIFE FINANCIAL CORPORATION	1.4%
NVIDIA CORPORATION	1.2%
CHUBB LIMITED	1.1%
BROADCOM INC	1.1%
VISA INCORPORATED CLASS A SHARES	1.1%
TESLA INC	1.1%

#### **Ratings and awards**

RIAA Certification:



#### Why invest ethically?

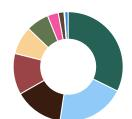
Portfolio diversification: Diversify your portfolio by investing in companies and sectors not well covered by other fund managers and brokers. Help build a better world: Invest in the new, lowcarbon economy, fund medical and technology breakthroughs, efficient transport and more. Promote human rights: We strive to avoid any investment in companies involved in the poor treatment of asylum seekers or the exploitation of workers through poor working conditions.

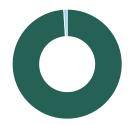
### Sector allocation

<ul> <li>Information Technology</li> <li>Financials</li> <li>Industrials</li> <li>Communication Services</li> </ul>	32.3% 20.1% 14.4% 12.1%
Real Estate	8.3%
<ul> <li>Health Care</li> <li>Consumer Discretionary</li> </ul>	6.7% 3.2%
Utilities	1.7%
Consumer Staples	0.2%
Other	1.0%

### Asset allocation

International Shares	99.0%
Cash	1.0%





Need Help?

Contact us Monday-Friday on: T 1800 021 227 F 02 9252 1987 E investors@australianethical.com.au W australianethical.com.au Australian Ethical Investment Ltd c/o Boardroom Pty Ltd GPO Box 3993 Sydney NSW 2001 Australian Ethical Investment Ltd (ABN 47 003 188 930, AFSL 229949) is the Responsible Entity of the Australian Ethical managed funds. This information is of a general nature and is not intended to provide you with financial advice or take into account your personal objectives, financial situation or needs. Before acting on the information, consider its appropriateness to your circumstances and read the Financial Services Guide (FSG) and relevant product disclosure statement (PDS) and target market determination (TMD) available at

www.australianethical.com.au/managedfunds/pds. You may wish to seek independent financial advice from a licensed financial adviser before making an investment decision. The performance of your investment in the Australian Ethical is not guaranteed; past performance is not a reliable indicator of future performance. The information contained in this document is believed to be accurate at the time of compilation.

Where MSCI data is used, data is the property of MSCI. No use or distribution without written consent. Data provided "as is" without any warranties. MSCI assumes no liability for or in connection with the data. For full MSCI and RIAA disclaimer, please see https://www.australianethical.com.au/sources/