Australian Ethical Emerging Companies (Wholesale) Fund

Fund Profile - 30 September 2021

Australiar Ethical



Australian Ethical is one of Australia's leading ethical fund managers. By investing responsibly in well-managed ethical companies, we deliver competitive financial performance to our clients and positive change to society and the environment. Since our inception in 1986, our Ethical Charter has guided all investment decisions and underpinned our business practices. Every year 10 per cent of our profits* are distributed to charitable organisations and social impact initiatives through The Australian Ethical Foundation.

Investment objective

To provide long-term growth by investing in small capitalisation companies that meet the Australian Ethical Charter.

Price information

Pricing Daily frequency:

Buy/Sell spread: 0.15%/0.15%

Fund facts

Fund size: \$243.96m Benchmark: S&P ASX Small Industrials Asset class: Equity Inception date: 30/06/2015 Minimum 7 Years investment timeframe: Risk level: Very high Identifiers ISIN code: AU60AUG00275

Distributions

APIR code:

Frequency:

Dates.	30/00, 31/12
Fees	
Management costs - PDS:	1.20%
Performance	20%

Minimum initial \$25,000 investment:

Additional 0.01%

Additional 0.01% transactional and operational costs:

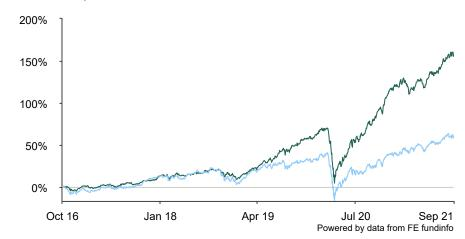
A full explanation of all the fees and costs that you may be charged for investing in the Fund is provided in the Fund's Product Disclosure Statements available from our website australianethical.com.au

*(after tax, before bonus expense)

Investment strategy

The opportunity to invest in a diversified portfolio of shares in small capitalisation companies on the basis of their social, environmental and financial credentials. The Fund utilises an active stock-picking management style with stocks selected for growth rather than income. All stocks are chosen on the basis of relative value where we deem the risks are being adequately priced.

Cumulative performance (as at 30/09/2021)



- Australian Ethical Emerging Companies
- Benchmark

AUG0027AU

20/06 21/12

Performance (as at 30/09/2021)

	1m	3m	6m	1y	3у	5у	10y	Since inception
Fund	1.2%	9.8%	19.1%	40.1%	28.7%	20.8%	-	21.1%
Benchmark	-1.3%	3.8%	11.4%	29.1%	9.5%	9.8%	-	11.3%

Calendar Performance (as at end 2020)

	CY2020	CY2019	CY2018	CY2017	CY2016
Fund	35.9%	45.7%	-1.8%	12.3%	10.9%
Benchmark	5.9%	24.5%	-6.5%	15.7%	6.2%

Source: FE fundinfo.

Total returns are calculated using the sell (exit) price, net of management fees and gross of tax as if distributions of income have been reinvested at the actual distribution reinvestment price. The actual returns received by an investor will depend on the timing, buy and exit prices of individual transactions. Return of capital and the performance of your investment in the fund are not guaranteed. Past performance is not a reliable indicator of future performance. Figures showing a period of less than one year have not been adjusted to show an annual total return. Figures for periods of greater than one year are on a per annum compound basis. The current benchmark may not have been the benchmark over all periods shown in the above chart and tables. The calculation of the benchmark performance links the performance of previous benchmarks and the current benchmark over the relevant time periods.

Australian Ethical Emerging Companies (Wholesale) Fund

Fund Profile - 30 September 2021





Top 10	
BIGTINCAN HOLDINGS LTD	4.1%
COGSTATE LIMITED	3.7%
AUSSIE BROADBAND PTY LTD	3.2%
CONTACT ENERGY LTD	3.1%
MACH7 TECHNOLOGIES LTD	2.9%
MNF GROUP LTD	2.8%
GENWORTH MORTGAGE INSURANCE	2.7%
HEALIUS LTD	2.7%
MACQUARIE TELECOM GROUP LTD ORD F/PD DS	2.7%
DAMSTRA HOLDINGS LTD	2.6%

Ratings and awards

RIAA rating:



CERTIFIED BY RIAA

Why invest ethically?

Portfolio diversification: Diversify your portfolio by investing in companies and sectors not well covered by other fund managers and brokers. Help build a better world: Invest in the new, low - carbon economy, fund medical and technology breakthroughs, efficient transport and more.

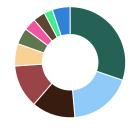
Promote human rights: We strive to avoid any investment in companies involved in the poor treatment of asylum seekers or the exploitation of workers through poor working conditions.

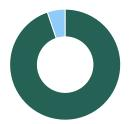
Sector allocation

Information Technology	30.3%
Health Care	18.4%
Communication Services	12.7%
Financials	12.6%
Utilities	6.5%
Industrials	4.8%
Consumer Staples	3.6%
Consumer Discretionary	3.5%
Materials	2.5%
Other	5.2%

Asset allocation

Australian & NZ Small Cap	94.8%
Cash	5.2%





Commentary

The S&P/ASX 200 returned 1.7% over the September quarter. Despite an initial pullback in July due to the spread of the Delta variant, by early September the ASX was up 4.5% for the quarter. However, much of these gains were eroded through the remainder of September, following a global pullback in equities. US economic growth appeared to show signs of slowing, and US fiscal and monetary support slowly began to be withdrawn. In China, news that property development goliath Evergrande is on the brink of collapse, piled onto concerns around the CCP crackdown on tech companies and slowing economic growth. While most markets ended reasonably flat, Hong Kong's Hang Seng index fell 13.9% over the quarter.

The Emerging Companies Fund appreciated 9.7% (Wholesale Fund: 9.8%) over the September quarter relative to its benchmark which increased 3.8%, resulting in outperformance of 5.9% (Wholesale Fund: 6%). The sectors driving this outperformance included communications services, healthcare, and information technology. The strongest performer was neurological focussed contract research organisation Cogstate which appreciated on a disease modifying Alzheimer's drug approval in the US. Employment referencing cloud software company xRef and police checking technology company CV Check performed strongly as people start to move jobs as the COVID situation stabilizes on the back of vaccination rates. Communication service providers including fast growing broadband provider Aussie Broadband, data centre owner/operator Macquarie Telecom and digital telco MNF Group were all strong contributors to investment performance.

Need Help?

Contact us between 9:00am-5:00pm
AEST Monday-Friday on:
T 1800 021 227
F 02 9252 1987
E investors@australianethical.com.au
W australianethical.com.au
Australian Ethical Investment Ltd
c/o Boardroom Pty Ltd
GPO Box 3993
Sydney NSW 2001

Australian Ethical Investment Ltd (ABN 47 003 188 930, AFSL 229949) is the Responsible Entity of the Australian Ethical managed funds. This information is of a general nature and is not intended to provide you with financial advice or take into account your personal objectives, financial situation or needs. Before acting on the information, consider its appropriateness to your circumstances and read the Financial Services Guide (FSG) and relevant product disclosure statement (PDS) available at www.australianethical.com.au/managedfunds/pds. You may wish to seek independent financial advice from a licensed financial adviser before making an investment decision. The performance of your investment in the Australian Ethical is not guaranteed; past performance is not a reliable indicator of future performance. The information contained in this document is believed to be accurate at the time of compilation.

Where MSCI data is used, data is the property of MSCI. No use or distribution without written consent. Data provided "as is" without any warranties. MSCI assumes no liability for or in connection with the data. For full MSCI and RIAA disclaimer, please see https://www.australianethical.com.au/sources/