Australian Ethical High Growth Fund

Fund Profile - 30 November 2021



Australian Ethical is one of Australia's leading ethical fund managers. By investing responsibly in well-managed ethical companies, we deliver competitive financial performance to our clients and positive change to society and the environment. Since our inception in 1986, our Ethical Charter has guided all investment decisions and underpinned our business practices. Every year 10 per cent of our profits* are distributed to charitable organisations and social impact initiatives through The Australian Ethical Foundation.

Investment objective

Investors seeking capital growth through an exposure to growth assets such as Australian and international shares, unlisted property and alternative assets. The Fund is suited to investors with a longer timeframe and higher risk tolerance.

Price information

Pricing	Daily
frequency:	
Buy/Sell spread:	0.05%/0.05%

Fund facts	
Fund size:	\$5.47m
Benchmark:	Australian Ethical High Growth Composite
Asset class:	Equity
Inception date:	18/02/2010
Minimum investment timeframe:	7 Years
Risk level:	High

Identifiers

ISIN code:	AU60AUG00085
APIR code:	AUG0008AU

Distributions

Frequency:	2
Dates:	30/06, 31/12

Fees

costs:

Management costs - PDS:	1.39%
Minimum initial investment:	\$1,000 \$500 with a Regular investor plan
Additional transactional and operational	0.00%

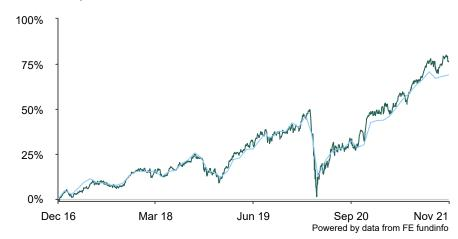
A full explanation of all the fees and costs that you may be charged for investing in the Fund is provided in the Fund's Product Disclosure Statements available from our website australianethical.com.au

*(after tax, before bonus expense)

Investment strategy

The Fund invests primarily in growth assets such as Australian and international shares, unlisted property and alternative assets.

Cumulative performance (as at 30/11/2021)



- Australian Ethical High Growth
- Benchmark

Performance (as at 30/11/2021)

	1m	3m	6m	1y	Зу	5у	10y	Since inception
Fund	1.2%	-0.2%	10.8%	19.9%	15.2%	12.0%	12.7%	10.4%
Benchmark	0.5%	-1.0%	6.4%	18.6%	13.9%	11.0%	11.8%	9.5%

Calendar Performance (as at end 2020)

	CY2020	CY2019	CY2018	CY2017	CY2016
Fund	7.1%	22.7%	-3.1%	12.0%	5.9%
Benchmark	2.7%	24.7%	-2.8%	10.2%	7.1%

Source: FE fundinfo.

Total returns are calculated using the sell (exit) price, net of management fees and gross of tax as if distributions of income have been reinvested at the actual distribution reinvestment price. The actual returns received by an investor will depend on the timing, buy and exit prices of individual transactions. Return of capital and the performance of your investment in the fund are not guaranteed. Past performance is not a reliable indicator of future performance. Figures showing a period of less than one year have not been adjusted to show an annual total return. Figures for periods of greater than one year are on a per annum compound basis. The current benchmark may not have been the benchmark over all periods shown in the above chart and tables. The calculation of the benchmark performance links the performance of previous benchmarks and the current benchmark over the relevant time periods.

Australian Ethical High Growth Fund

Fund Profile - 30 November 2021

Australian Ethical	AS
-----------------------	----

Top 10	
DEXUS HEALTHCARE PROPERTY FUND ORDINARY UNITS	2.8%
MICROSOFT CORP	2.2%
ALPHABET INC-CL A	1.5%
CSL LIMITED	1.2%
TELSTRA CORPORATION LTD	1.2%
MACQUARIE GROUP LTD	1.2%
WESTPAC BANKING CORPORATION ORD F/PD SHARES	1.1%
NATIONAL AUSTRALIA BANK	1.1%
WESFARMERS LIMITED ORD FULLY PAID SHARES	1.0%
GOODMAN GROUP	1.0%

Ratings and awards

RIAA

Certification:



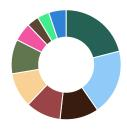
Why invest ethically?

Portfolio diversification: Diversify your portfolio by investing in companies and sectors not well covered by other fund managers and brokers. Help build a better world: Invest in the new, low - carbon economy, fund medical and technology breakthroughs, efficient transport and more.

Promote human rights: We strive to avoid any investment in companies involved in the poor treatment of asylum seekers or the exploitation of workers through poor working conditions.

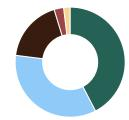
Sector allocation

Financials	21.0%
Information Technology	19.3%
Communication Services	11.4%
Health Care	10.3%
Real Estate	10.2%
Industrials	10.1%
Consumer Discretionary	5.4%
Materials	3.5%
Consumer Staples	3.5%
Other	5.1%



Asset allocation

International Shares	42.4%
Australian & NZ Large Cap	34.6%
Australian & NZ Small Cap	18.3%
Property	2.8%
Cash	1.9%



Need Help?

Contact us Monday-Friday on:
T 1800 021 227
F 02 9252 1987
E investors@australianethical.com.au
W australianethical.com.au
Australian Ethical Investment Ltd
c/o Boardroom Pty Ltd
GPO Box 3993
Sydney NSW 2001

Australian Ethical Investment Ltd (ABN 47 003 188 930, AFSL 229949) is the Responsible Entity of the Australian Ethical managed funds. This information is of a general nature and is not intended to provide you with financial advice or take into account your personal objectives, financial situation or needs. Before acting on the information, consider its appropriateness to your circumstances and read the Financial Services Guide (FSG) and relevant product disclosure statement (PDS) available at www.australianethical.com.au/managedfunds/pds. You may wish to seek independent financial advice from a licensed financial adviser before making an investment decision. The performance of your investment in the Australian Ethical is not guaranteed; past performance is not a reliable indicator of future performance. The information contained in this document is believed to be accurate at the time of compilation.

Where MSCI data is used, data is the property of MSCI. No use or distribution without written consent. Data provided "as is" without any warranties. MSCI assumes no liability for or in connection with the data. For full MSCI and RIAA disclaimer, please see https://www.australianethical.com.au/sources/