Australian Ethical





AUSTRALIAN ETHICAL SUPER

Insurance Guide

29 September 2023

About this material

This document provides more detailed information than what is provided in the Australian Ethical Super Product Disclosure Statement (PDS) dated 29 September 2023. The material in this document is incorporated into the PDS.

The information in this document forms part of the PDS for the Australian Ethical Retail Superannuation Fund ('the Fund' or 'Australian Ethical Super') dated 29 September 2023.

The information in the PDS is designed to help you:

- · decide whether the Fund will meet your needs
- compare the Fund with others you may be considering.

The Fund's PDS is available free of charge by downloading it from our website, australianethical.com.au, contacting us on 1800 021 227 or emailing us at members@australianethical.com.au The PDS should be considered before deciding whether to acquire, or to continue to hold, interests in the Fund.

Please note that ex-Christian Super members should refer to the Insurance Guide available at australianethical.com.au/cs/insurance

Important...

Interests in the Australian Ethical Retail Superannuation Fund ('the Fund' or 'Australian Ethical Super') (ABN 49 633 667 743, USI AET0100AU) are offered by Australian Ethical Investment Limited (ABN 47 003 188 930, AFSL 229949) ('Australian Ethical') and issued by the Trustee of the Fund, Australian Ethical Superannuation Pty Limited (the 'Trustee') (ABN 43 079 259 733, RSE L0001441, AFSL 526055).

This Insurance Guide should be read in conjunction with the Product Disclosure Statement (PDS) and the Super Additional Information Booklet for the Fund.

Information contained in the PDS, the Additional Information Booklets and the Insurance Guide (that is not materially adverse) may change from time to time. You can find out about any updated information that is not materially adverse by visiting our website at www.australianethical.com.au/super/pds-forms/ You can also request a free paper copy or electronic copy of any updated information by contacting us on 1800 021 227. You will be notified of any material changes in advance.

The information provided in the PDS, the Additional Information Booklets and this Insurance Guide is general information only and does not take account of your personal financial situation or needs. You should obtain financial advice tailored to your personal circumstances.

Contact us

- T 1800 021 227
- E members@australianethical.com.au
- W australianethical.com.au
- P Australian Ethical Super, Locked Bag 20013, Melbourne VIC 3001

Join online australianethical.com.au/join-now

Contents

1	Overview	5	4	Fixed Cover	15
	Insurance policies	5		Changes to Fixed Cover	15
	Do I need insurance?	5		How does Fixed Cover work?	16
	Why should I have insurance with			How much does Fixed Cover cost?	16
	Australian Ethical Super?	5		Are you eligible to increase your cover	
	Use your super to pay for your insurance	5		or apply for new cover?	16
	Beneficiary nominations	5		How much cover can you apply for?	16
	Preferred beneficiary	6		Applying for Fixed Cover	17
	Binding death benefit nomination	6		Uninsurable occupation	17
	How do you get cover?	7		When does Fixed Cover start?	17
				Decrease Fixed Cover	17
2	Death and TPD Cover	8			
	What is the difference between "Default Cover"		5	Additional important information about	ut
	and "Fixed Cover"?	8		Death and Death & TPD Cover	18
^		0		Life Events Cover	18
3	Default Cover	9		Applying for Life Events Cover	18
	Are you eligible for Default Cover?	9		When does Life Events Cover start?	18
	Opting-in to Default Cover before			Interim Accident Cover - Death and	
	you are eligible	9		TPD insurance cover	19
	When does Default Cover start?	9		When does Death and TPD insurance	
	How much does Default Cover cost?	9		cover end?	19
	What if I don't want Default Cover to start?	10		Can I restart my Death and TPD insurance	00
	Are there any restrictions that apply to Default Cover?	10		cover after it ends?	20
	How much are you covered for under Default Cover?	12			
	Changes to Default Cover	13			
	New Member Offer	14			



Income Protection	22		No premiums whilst you receive Income	32
Are you eligible for Income Protection Cover?	22			32
Your Income Protection options	22			
Benefit period	22			32 33
Waiting Period	22		New events cover initiations	33
When does Income Protection Cover start?	22	0		
Applying for Income Protection Cover	22	8	Other important information	
Uninsurable occupation	23		for all members	37
How much does Income Protection			Worldwide cover	37
Cover cost?	23		Cover whilst on leave without pay	37
What happens if I move from permanent			Occupation categories	37
	22		Cancelling insurance	39
			Corporate plans	39
			Trustee's responsibility	39
			The duty to take reasonable care not to	
	24		make a misrepresentation	39
after it ends?	25		The duty to take reasonable care	39
			Consequences of not complying with the duty	40
Other important information			Guidance for answering our questions	40
-	06		Other important information	40
for all insurances	26		Dispute resolution and complaints	41
Transferring your insurance from another fund	26		Tax deductions	41
Making an insurance claim	27		Tax payable on benefits paid out	41
Are there any implications if I hold multiple				
		9	Insurance definitions	42
	27			
What happens when you have been paid a Terminal Illness benefit?	27	10	Premium rates	51
When is a TPD benefit payable?	28		Death & TPD Default Cover	51
What happens when you have been paid a TPD benefit?	28		Death and Death & TPD – Fixed Cover Rate of Premium (Males)	53
When is an Income Protection benefit payable?	28			
Benefits payable when you are totally disabled	29		of Premium (Females)	55
Benefits payable when you are partially			Income Protection - Rates of Premium	
disabled	29		Male only Non-Smoker	57
Reduction of Income Protection benefits	30		Income Protection – Rates of Premium	
Getting help with returning to work	31			59
Keeping up with inflation	31			61
When do monthly Income Protection	0.4		,	01
			Female only Smoker	63
	31		Calculating premiums for Default Cover	65
	31		Calculating premiums for Fixed Cover	66
Multiple claimable conditions	32		Tips on how to apply Occupation Loadings for Death and TPD insurance	66
	Are you eligible for Income Protection Cover? Your Income Protection options Benefit period Waiting Period When does Income Protection Cover start? Applying for Income Protection Cover Uninsurable occupation How much does Income Protection Cover cost? What happens if I move from permanent employment (or self-employment) to being a casual employee or a short-term contractor? Changing your Income Protection Cover Interim Accident Cover – Income Protection When does Income Protection Cover end? Can I restart my Income Protection Cover after it ends? Other important information for all insurances Transferring your insurance from another fund Making an insurance claim Are there any implications if I hold multiple insurance policies? When is a Death Benefit Payable? What happens when you have been paid a Terminal Illness benefit? When is a TPD benefit payable? What happens when you have been paid a TPD benefit? When is an Income Protection benefit payable? Benefits payable when you are totally disabled Benefits payable when you are partially disabled Reduction of Income Protection benefits Getting help with returning to work Keeping up with inflation When do monthly Income Protection benefits stop? What happens if you relapse? If you die while receiving an Income Protection benefit	Are you eligible for Income Protection Cover? Your Income Protection options Benefit period Waiting Period When does Income Protection Cover start? Applying for Income Protection Cover start? Applying for Income Protection Cover Uninsurable occupation Cover cost? What happens if I move from permanent employment (or self-employment) to being a casual employee or a short-term contractor? Changing your Income Protection Cover Interim Accident Cover – Income Protection When does Income Protection Cover end? Can I restart my Income Protection Cover after it ends? Other important information for all insurances Transferring your insurance from another fund Making an insurance claim Are there any implications if I hold multiple insurance policies? When is a Death Benefit Payable? When is a Death Benefit Payable? When is a TPD benefit? When is a TPD benefit payable? When is an Income Protection benefit payable? Benefits payable when you are totally disabled Teminal Illness benefits payable when you are partially disabled Reduction of Income Protection benefits Setting help with returning to work Keeping up with inflation When do monthly Income Protection benefits stop? What happens if you relapse? If you die while receiving an Income Protection benefit Tyou die while receiving an Income Protection benefit and the protection benefi	Are you eligible for Income Protection Cover? Your Income Protection options Benefit period Waiting Period Waiting Period When does Income Protection Cover start? Applying for Income Protection Cover start? Applying for Income Protection Cover Uninsurable occupation How much does Income Protection Cover cost? What happens if I move from permanent employment (or self-employment) to being a casual employee or a short-term contractor? Changing your Income Protection Cover after it ends? Other important information for all insurances Transferring your insurance from another fund Making an insurance claim Are there any implications if I hold multiple insurance policies? When is a Death Benefit Payable? When is a TPD benefit payable? When is a TPD benefit payable? When is an Income Protection benefit payable? Benefits payable when you are totally disabled Benefits payable when you are partially disabled Getting help with returning to work Keeping up with inflation When do monthly Income Protection benefits stop? What happens if you relapse? If you die while receiving an Income Protection benefit Four Income Protection benefit Four Income Protection benefit Four Income Fortection Four Income Fortection Four Income Fortection	Are you eligible for income Protection Cover? Your Income Protection options Benefit period Waiting Period Waiting Period When does Income Protection Cover start? Applying for Income Protection Cover 22 Applying for Income Protection Cover 22 Applying for Income Protection Cover 23 Applying for Income Protection Cover 24 Applying for Income Protection Cover 25 Applying for Income Protection Cover 26 Applying for Income Protection Cover 27 Applying for Income Protection Cover 28 Applying for Income Protection Cover 29 Uninsurable occupation All members Other important information 29 Acail members Other important information 30 All insurances 26 Other important information 31 Are there any implications if I hold multiple insurance policies? 37 What happens If you relapse? 38 When is an Income Protection benefit 31 Are protection Protection Denefits 30 Are pour liquid period 32 Applying for Income Protection Cover 32 Cover whilst on leave without pay 0ccupation and cover Cover Immembers Acacelling insurance 32 Cancelling i

1 Overview

At Australian Ethical Super, we consider insurance to be a vital part of living life with financial health and understanding. It provides financial peace of mind so you can focus on other things in life. For help, check our Insurance hub at

australianethical.com.au/super/insurance.

This guide provides you with the detail about:

- · Default Cover
- · Applying for Fixed Cover
- · The cost of insurance cover
- · Changing (increasing or decreasing) insurance cover
- · Cancelling insurance cover.

Insurance is available to provide members and their families with financial security if difficult times are encountered. It can help protect you and your family in the event that you die, you become *permanently disabled* or *Terminally III*, or are temporarily unable to work due to *illness* or *injury*. Australian Ethical Super provides insurance cover via group arrangements with MetLife Insurance Limited (the Insurer) (ABN 75 004 274 882, AFSL 238096).

Insurance policies

Insurance cover through Australian Ethical Super is provided strictly under the terms and conditions of policies agreed with the Insurer. This guide aims to provide you with information about the Fund's insurance arrangements, but it does not contain all the terms and conditions that apply, and it does not set out definitions for all items defined under the policies. A copy of the insurance policies will be made available upon request.

While the Trustee has taken all due care in preparation of this Insurance guide, it reserves its right to correct any errors and omissions. If there's any inconsistency between the trust deed or insurance policy and this Insurance Guide, the trust deed and insurance policy, as applicable, will prevail.

Please note, you can only be issued with insurance if you live in Australia due to the Insurer's licensing requirements.

Do I need insurance?

Having the right type of insurance and the right level of insurance cover is an important part of planning for the future and protecting yourself and your family.

While people insure their car and home, when it comes to personal insurance, many people are under insured. Think about how opting in or out of insurance may impact you and your family financially if you were not able to work either temporarily or permanently due to illness or injury or in the event of your death.

Like many matters relating to your finances, if you're unsure you should seek support or financial advice.

Why should I have insurance with Australian Ethical Super?

As a superannuation fund we are able to provide discounted group rates, meaning you generally pay less than you would if you applied for personal individual cover. The insurance cover you have is flexible – you can reduce or cancel, or apply to increase your insurance at any time to suit your needs.

Use your super to pay for your insurance

Having your insurance with Australian Ethical Super means that your insurance premiums are deducted directly from your super account and not from your take-home pay. These insurance arrangements only apply to members with an accumulation account. Insurance is not offered to members who only have an account based pension.

The Fund receives tax deductions for paying insurance premiums. We pass these deductions back to you as a rebate into your super account.

Beneficiary nominations

You can nominate a preferred beneficiary on your account or make a binding death benefit nomination.

You can nominate one or more dependants or a legal personal representative to be a beneficiary.

The dependants that you can nominate to receive a benefit include:

- your spouse (this includes de facto of the same or a different gender)
- · a child
- a person with whom you have an interdependency relationship (as defined under the SIS Act) or
- someone who is financially dependent on you.

The most appropriate beneficiary nomination depends on your personal circumstances. There may be taxation and other implications in nominating a beneficiary, you should seek professional advice before doing so.

1 Overview

Preferred beneficiary

Where you make a preferred beneficiary nomination, we will take into account your nomination, but it will not be binding on us. In this situation, in the event of your death, we will pay your benefit to your dependants or legal personal representative (or a combination of both) in proportions determined by us while giving consideration to your preferred nomination. This allows us to take account of any changes to your personal situation even if you did not previously advise us of these changes.

Binding death benefit nomination

If at the time of your death, you have a valid binding death benefit nomination we are bound to pay benefits in accordance with your instructions.

A binding death benefit nomination must comply with superannuation law requirements to be valid and there are restrictions on who can be nominated as a beneficiary. Any binding nomination will expire three years after the nomination is made. If a binding death nomination expires or becomes invalid for any reason, we will no longer be bound by it. We will, however, take it into account when deciding how to pay your benefit. If you would like to make a Binding Death Benefit Nomination, the form is available at <u>australianethical.com.au/super/forms</u> or by calling us on 1800 021 227.

Types of cover

There are three types of insurance available through Australian Ethical Super:

Death (including Terminal Illness)	Total & Permanent Disablement (otherwise known as "TPD")	Income Protection
Provides a lump sum benefit for you, your dependants or your legal personal representative (executor of your estate) if you die or become Terminally III.	Provides you with a lump sum benefit if you become totally and permanently disabled and can no longer work.	Provides monthly payments if you're unable to work temporarily due to illness or injury. The maximum benefit is 75% of your monthly income plus up
	You cannot have TPD Cover without Death Cover.	to 10% super contributions, with a maximum <i>monthly benefit</i> of \$30,000.

Australian Ethical Super can only pay a claim for insurance where the Insurer has accepted the claim and has paid the insured benefit to the Fund, and where you satisfy a condition of release under superannuation law for the payment of benefits from the Fund.

There is an insurance definitions section on page 42 which will help you understand the meaning of italicised words or phrases, such as the meaning of Total & Permanent Disablement.

1 Overview

How do you get cover?

Below are the ways that you can get cover when you join Australian Ethical Super:

How to get cover	Summary of cover	More information
Default Cover	This is provided to you automatically after you meet certain eligibility conditions.	See page 9
	Default Cover is provided as "age-based cover". This means that it is made up of Death and TPD insurance cover and the amount of cover is determined by your age.	
Default Cover (via opt-in)	This is provided to you when you opt-in to have Default Cover start before meeting certain eligibility conditions.	See page 9
	Default Cover (via opt-in) is provided as "age-based cover". This means that it is made up of Death and TPD insurance cover and the amount of cover is determined by your age.	
Fixed Cover	You can apply for a set, or additional, dollar amount of Death only or Death and TPD Cover at any time, however this needs to be accepted by the Insurer.	See page 15
	Fixed Cover means that your cover will not change even as you get older (other conditions apply). Your insurance premiums will typically increase as you get older.	
	You may be required to provide additional information depending on the cover amount you are applying for and your personal circumstances.	
Income Protection Cover	You can apply for Income Protection Cover at any time, however this needs to be assessed and accepted by the Insurer.	See page 22
	You will be required to provide additional personal information when applying for Income Protection Cover.	
Transferring Cover	You can transfer your existing Death and TPD and/or Income Protection Cover from another super fund.	See page 26
	Once you have transferred Death and TPD and/or Income Protection cover to Australian Ethical Super, you can no longer receive Default Cover.	

2 Death and TPD Cover

Your Death and TPD Cover are available either as Default Cover or Fixed Cover.

What is the difference between "Default Cover" and "Fixed Cover"?

Default Cover

Default Cover is where the level of Death and TPD Cover you get is based on your age. This means that the amount of cover you get and the cost of it changes as you get older.

Default Cover is designed to provide a minimum amount of Death and TPD Cover for changing needs as you get older.

Default Cover is available as age-based cover.

There are limited number of ways in which you can change your Default Cover, either through New Member Offer or Life Events multipliers.

Premiums are based on your age, sex at birth and occupation category.

If you apply to increase your Default Cover using the New Member Offer or Life Events Cover, you won't be required to complete medical forms or have medical examinations to receive this cover. However, you will be subject to new events cover limitations described below on page 33.

If you wish to increase your cover outside of the New Member Offer or Life Events Cover and/or decrease your Default Cover, you cover will become Fixed Cover.

Fixed Cover

Fixed Cover is where the total amount of Death or Death and TPD Cover you have stays fixed unless you change it and generally the cost of it increases as you get older. However, the amount of your TPD Cover will automatically decrease from 61 years of age.


Fixed Cover allows you to set the amount of insurance cover that you need in order to suit your personal circumstances.

Fixed Cover and **Transferring Cover** is available as Fixed Cover.

You can increase your Fixed Cover by applying for Life Events Cover or additional Fixed Cover.

You can also decrease your Fixed Cover at any time.

Premiums are based on the amount of cover you have, your age, sex at birth, occupation category and smoking status.



You will automatically receive Default Cover which is made up of Death and TPD insurance as a member of Australian Ethical Super when you join the Fund and you meet certain eligibility conditions. You won't be required to complete medical forms or to have medical examinations to receive Default Cover, however you will be subject to new events cover limitations described below on page 33.

Are you eligible for Default Cover?

To be eligible for Default Cover, you will need to meet all of the following eligibility conditions:

- you are a member of Australian Ethical Super; and
- you are not already an insured member nor have you
 previously opted out of cover, actively cancelled
 existing cover or had their cover under the fund
 cancelled for any reasons since becoming a member
 (except where their cover was cancelled under
 Putting Member's Interest First on 1 April 2020),
- you are aged 25 or over and under 65; and
- you have had an account balance of at least \$6,000; and
- your account is not inactive, where inactive means that you have not received any contributions or rollovers into your account for at least 16 months or more whilst you are a member (however if you have been a member with Australian Ethical Super for less than 16 months, this condition does not apply to you).

For example, if you joined the fund on 14 October 2020, you have made an active contribution as a rollover of \$7,000 into your account on 30 October 2020, and you reach your 25th birthday on 2nd November 2020, your Default Cover will commence automatically on 2nd November, as this is the date all the above conditions are met. Premiums will be deducted from your account on a monthly basis at the end of the month.

You also have the option to **opt-in** to Default Cover earlier than this and you can also **opt-out** of Default Cover as set out further below.

Opting-in to Default Cover before you are eligible

If you're aged between 15 and 24, or you are aged under 65 with an account balance of less than \$6,000, you can opt-in to receive Default Cover at any time by making a *valid* election provided this is the first time you are receiving cover with us. Your cover will begin when we receive and approve your opt-in.

Important for Default Cover

You will need to ensure that your super account has enough money to pay for Default Cover insurance premiums, whether your Default Cover starts automatically or when you opt-in.

If you opted in for insurance and do not put in any money into your Australian Ethical Super account within 120 days of joining, your insurance may be cancelled, and your account may be closed.

You can opt-in for Default Cover by completing the Insurance Opt-In form available at australianethical.com.au/super/pds-forms/

When does Default Cover start?

Your Default Cover starts automatically when you meet the eligibility conditions, or earlier when you opt-in to receive Default Cover.

Your Default Cover starts only once.

The insurance premiums are deducted from your super account on a monthly basis at the end of the month.

There is also a 90 day cooling off period for Default Cover. If your Default Cover has already started, you have 90 days from the date your Default Cover starts to tell us you don't want Default Cover. Your Default Cover will be cancelled from the date it started and all insurance premiums paid during the 90 day period will be refunded, provided you haven't already made a claim.

If you choose to cancel your Default Cover after the 90 days of it commencing, then your cover will end effective from the date we received your cancellation request. Premiums will only be charged up to the time your cover ended. For more information about cancelling your cover, refer to the 'Cancelling Insurance' section on page 39.

How much does Default Cover cost?

The cost of Default Cover is calculated as an annual insurance premium using the annual premium rate and occupation loadings in the Premium Rate section. Insurance premiums are deducted from your super account monthly and will vary based on the amount of cover you have under the Default Cover scale, your age, sex at birth, and occupation category.

Having the right details will ensure you are being charged the right amount for your insurance cover. You can do this by updating your details on the member portal.

What if I don't want Default Cover to start?

If you do not want Default Cover to start automatically when you meet the eligibility conditions, you can easily opt out when you join. If you're an existing member and your Default Cover hasn't commenced you can contact us or you can complete section 4 'Cancel your cover' on the Insurance Variation Form available at australianethical.com.au/super/pds-forms/ to make sure you are not provided with Default Cover. If you opt out of Default Cover your insurance won't commence automatically.

Should you require insurance in the future, you will be required to apply for insurance and complete a series of questions regarding your health which is subject to approval by the insurer. It is possible that your application may not be accepted, or may be accepted with conditions such as loadings and/or exclusions. Please note that you will not be eligible to submit an insurance claim without insurance cover in place.

Are there any restrictions that apply to Default Cover?

Yes – the Default Cover you receive is restricted by new events cover limitations for the first 30 days.

New events cover limitations are removed after the first 30 days as long as you meet all of the following conditions:

- you have been in active employment for the first 30 consecutive days of Default Cover starting; and
- an employer contribution is received in the 120 days before your cover started; and
- within the 6 month period before your cover started, you weren't:
 - diagnosed with or had experienced symptoms of, seeking medical opinion for or under investigation or advised to undergo investigations for a degenerative condition; or
 - absent from work, or on restricted duties or hours, for more than 7 consecutive working days due to *injury* or *illness*; and

 before your cover started, you were not diagnosed with a Terminal Illness, or had received or were entitled to receive a TPD or Terminal Illness benefit from any source.

If you don't meet these conditions, your Default Cover will continue to be restricted by new events cover limitations for at least 24 months. If you are not in *active employment* for the final 30 consecutive days immediately before the 24 month period ends, new events cover limitations will continue to apply until you have been in *active employment* for 30 consecutive days.

However, if you were previously diagnosed with a *Terminal Illness*, or had received or entitled to receive a *Total and Permanent Disablement* or *Terminal Illness* benefit before cover started, new events cover limitations cannot be lifted and will apply indefinitely.

What are new events cover limitations?

New events cover limitations means that you are not covered for pre-existing injuries or illnesses. When new events cover limitations apply, we won't pay a benefit for any injury or illnesses you have before your cover starts, restarts or increases, unless:

- you weren't aware of the injury or illness at the time; and
- a reasonable person in the circumstances could not be expected to have been aware of the *injury* or *illness* at the time.

Please refer to page 33 for full details of the new events cover limitations that apply depending on your situation.

What is a degenerative condition?

The Insurer considers a degenerative condition to be any of the following conditions:

- · Parkinson's disease
- dementia
- · arthritis including rheumatoid arthritis
- · osteoporosis
- · motor neurone disease
- · multiple sclerosis
- · muscular dystrophy

You are considered to be in active employment if you're:

- in gainful employment and not absent from work, or on leave, due to illness or injury; and
- actively performing or capable of performing all duties of your occupation for at least 35 hours per week (even if not working 35 hours per week), free from any limitation due to illness or injury; and
- not in receipt of, or entitled to claim, income support benefits from any source including, but not limited, to workers' compensation benefits, statutory motor accident benefits or disability income benefits (including government income support benefits of any kind).

See page 32 onwards for more details on any limitations and exclusions that may apply to your cover.

How much are you covered for under Default Cover?

Default Cover is made up of Death and TPD insurance cover under an age-based cover scale, where the amount of cover depends on your age.

To find out the amount of Default Cover that applies for your age group, refer to the below.

Age next birthday	Death cover	TPD cover	Age next birthday	Death cover	TPD cove
16	\$67,500	\$135,000	44	\$161,000	\$161,000
17	\$67,500	\$135,000	45	\$147,000	\$147,000
18	\$67,500	\$135,000	46	\$135,000	\$135,000
19	\$67,500	\$135,000	47	\$123,000	\$123,000
20	\$67,500	\$135,000	48	\$112,000	\$112,000
21	\$67,500	\$135,000	49	\$101,000	\$101,000
22	\$67,500	\$135,000	50	\$90,000	\$90,000
23	\$67,500	\$135,000		\$79,000	\$79,000
24	\$67,500	\$135,000	52	\$70,000	\$70,000
25	\$67,500	\$135,000	53	\$61,000	\$61,000
26	\$147,000	\$147,000		\$53,000	\$53,000
27	\$159,000	\$159,000	55	\$46,000	\$46,000
28	\$171,000	\$171,000	56	\$39,000	\$39,000
29	\$185,000	\$185,000		\$33,000	\$33,000
30	\$200,000	\$200,000	58	\$28,000	\$28,000
31	\$214,000	\$214,000		\$24,000	\$24,000
32	\$230,000	\$230,000	60	\$20,000	\$20,000
33	\$230,000	\$230,000	61	\$16,000	\$16,000
34	\$230,000	\$230,000	62	\$13,000	\$13,000
35	\$230,000	\$230,000	63	\$12,000	\$12,000
36	\$230,000	\$230,000	64	\$11,000	\$11,000
37	\$230,000	\$230,000	65	\$10,000	\$10,000
38	\$230,000	\$230,000	66	\$9,000	\$9,000
39	\$230,000	\$230,000	67	\$8,000	\$8,000
40	\$230,000	\$230,000	68	\$7,000	\$7,000
41	\$213,000	\$213,000	69	\$6,000	\$6,000
42	\$196,000	\$196,000	70	\$6,000	\$6,000
43	\$179,000	\$179,000			

If you want your cover amounts to remain the same, you can fix your current level of Default Cover by converting it to Fixed Cover.

Changes to Default Cover

You can change (increase or decrease) your Default Death and TPD Cover at any time.

Your options	Summary of cover	More information
New Member Offer	You can apply to increase your Default Cover up to a certain limit, as long as you do so within 120 days of joining and meet the eligibility conditions.	See page 14
	New Member Offer Cover is offered as a multiplier.	
Life Events Cover	You can apply to increase your Default Cover up to a certain limit if you experience a specific Life Event. You can only apply for a Life Event once in any 12 month period, so long as you meet the eligibility conditions. Life Events Cover is offered as a multiplier.	See page 18
Fixing your current Default Cover	You can fix your current Default Cover. This means that the total Default Cover that you currently have will not change as you get older, however your premiums will increase with age. From aged 61, TPD Cover will reduce as set out in the How Does Fixed Cover Work' section.	From page 15 onwards
	If you are under 25, you will need to ensure that your TPD Cover, is not higher than Death Cover by either decreasing your Death Cover or by increasing your TPD Cover.	
Decreasing Default Cover	You can apply for a set dollar amount of Death and TPD Cover, however once you decrease your Default Cover, your cover will become Fixed Cover.	From page 15 onwards
Applying to increase Default Cover	If you want to increase your Default Cover apart from the above, you can apply for a set dollar amount of Death and TPD Cover and then it becomes Fixed Cover. However, this needs to be accepted by the Insurer and may require information about your health. For further information, refer to 'Applying for Fixed Cover'.	From page 15 onwards

NOTE: If you have Default Cover and you apply to increase your Death and TPD Cover, and your application results in one cover type being declined and the other cover type accepted, all your insurance will be converted to Fixed Cover. If your application to increase both your Death and TPD Cover is not accepted, then you will remain on your existing Default Cover.

Example - John is 29 years old (his age next birthday is 30) and has \$230,000 of Death insurance and \$230,000 of TPD insurance under Default Cover.

John applies to increase his total Death Cover to \$500,000 and increase his total TPD Cover to \$500,000. The Insurer accepted John's application to increase his Death Cover to \$500,000 but declined his application to increase his TPD Cover.

John accepts the Insurer's decision and offer of insurance, and so both his new Death Cover and existing TPD Cover becomes Fixed Cover. This means that John will have fixed amount of \$500,000 in Death Cover, and fixed amount of \$230,000 in TPD Cover, and the fixed amounts will not change even as John gets older (subject to the reduction to TPD Cover after age 61 by the percentages) however the premiums will change (increase) over time.

New Member Offer

As a new member of Australian Ethical Super and if you already hold Default Cover, you may be eligible to apply to increase your Death and TPD insurance under Default Cover without needing to provide any health evidence under New Member Offer. What this means is that your Default Cover will be increased by a multiplier that you have chosen. The total amount of cover that you have will be the level of Default Cover that applies to you, multiplied by the chosen multiplier.

The multiplier that you have chosen to apply to your Default Cover will stay the same, but the total amount of cover you have will still change as you get older.

You can do so by selecting a Death and TPD Cover scale multiplier of either 1.30 or 1.60. The multipliers are applied to the amounts in the Default Cover scale shown in the Premium Rate section 10.

How do I get New Member Offer cover?

To receive New Member Offer cover, you will need to make sure that:

- within 120 days of joining Australian Ethical Super, you have met eligibility conditions or have opted in for Default Cover to start; and
- 2. your super account receives at least one employer contribution; and
- 3. you have completed the New Member Offer application and submitted it to us within 60 days of your first *employer contribution*.

If we receive your application for New Member Offer Cover but your Default Cover does not start within 120 days of you joining Australian Ethical Super, the New Member Offer will expire.

This New Member Offer is not available if you have already changed any part of your Default Cover including converting your Default Cover to Fixed Cover.

New Member Offer is not available to members who have previously opted out of cover, actively cancelled existing cover or had their cover cancelled for any reasons since becoming a member including members whose cover started under the reinstatement or recommencement terms.

You can apply for New Member Offer by filling out the Insurance Variation Form available at australianethical.com.au/super/pds-forms/

When Does New Member Offer cover start?

Your New Member Offer cover will start when your application is approved by us.

Once your New Member Offer cover starts, it means that your Default Cover scale will be increased by your chosen multiplier of 1.30 or 1.60.

If your Default Cover is restricted by new events cover limitations, the same limitations will also apply to the increased cover you receive under this New Member Offer.

See page 32 onwards for more details on any limitations and exclusions that may apply to your cover

How does New Member Offer cover work?

Jenny is 32 (age next birthday 33) and has an account balance of \$6,000 and is in the Professional category. Her Default Cover is \$230,000 for Death and \$230,000 for TPD. She is interested in increasing her cover by a multiplier of 1.60 and wants to check the amounts and costs of cover. She looks up the cover amounts in the table on page 12 and the annual premium rate on page 51.

Amount of Death and TPD Cover:

\$230.000 x 1.60 = \$368.000

Yearly Cost of Death and TPD Cover:

- = \$368,000/\$1,000 x annual premium rate for Death and TPD x occupation loading
- = \$368 x \$0.32 x 85%
- = \$100.10

4 Fixed Cover

Fixed Cover means that the amount of Death, Death and TPD Cover generally stays the same, but your insurance premiums are determined by the amount of cover you have, your age, your sex at birth, your occupation category and your smoker status. Premiums will typically increase as you get older.

Once you receive Fixed Cover, you no will no longer hold Default Cover and you won't be eligible for Default Cover in the future.

Changes to Fixed Cover

You can change (increase or decrease) your Fixed Death, Death and TPD Cover at any time.

Your options	Summary of cover	More information
Life Events Cover	You can apply to increase your Fixed Cover up to a certain limit if you experience a specific Life Event. You can only apply for a Life Event once in any 12 month period, so long as you meet the eligibility conditions. The cover is offered as a multiplier.	See page 18
Applying for new cover	You can apply for a set dollar amount of Death and TPD Cover if you do not already have cover with us because you are not eligible to received Default Cover, or you have previously cancelled your cover.	See page 17
	If you currently hold Fixed Cover and would like to increase the amount of cover you hold, you can do this too.	
Decrease Fixed Cover	You can decrease your current cover at a set lower amount.	See page 17

When you are applying to fix your Death and TPD Cover, your Death Cover cannot be less than your TPD Cover but it can be higher than your TPD Cover.

4 Fixed Cover

How does Fixed Cover work?

If you have Fixed Cover, the amount of Fixed Cover will remain the same regardless of your age until you reach age 61 (subject to maximum insurable age restrictions). From age 61, your TPD will reduce each year by the following percentages in the table below until it reduces to zero upon your 70th birthday.

Age attained	Percentage of fixed insurance amount paid for TPD	Example (if you have \$500,000 in TPD insurance on your 60th birthday)
60	100%	\$500,000
61	90%	\$450,000
62	80%	\$400,000
63	70%	\$350,000
64	60%	\$300,000
65	50%	\$250,000
66	40%	\$200,000
67	30%	\$150,000
68	20%	\$100,000
69	10%	\$50,000
70	Nil	Nil

How much does Fixed Cover cost?

Your annual insurance premiums for Fixed Cover are determined under the annual premium rate and occupation loadings as set out in the Premium Rate section of this guide from page 51 onwards. Your annual insurance premiums depend on the amount of cover you have, as well as your age, sex at birth, smoker status and occupation category.

Having the right details will ensure you are being charged the right amount for your insurance cover.

Your insurance premiums change from year to year and typically increase as you get older.

For Example:

John is a 29 year old male (his age next birthday is 30). John is also a non-smoker and his occupation category is Light Manual. John needs more insurance cover as he has a growing family and wishes to apply for a total amount of \$500,000 in Death and TPD Cover. To find out how much this will cost per year, John looks at the annual Premium Rate and occupation loadings on page 53.

Yearly cost of Fixed Death and TPD Cover

- = (\$500,000 / \$1,000) x annual premium rate (male, 30 age next birthday, non-smoker) x occupation loading
- = \$500 x \$0.48 x 140%
- = \$336.00

Are you eligible to increase your cover or apply for new cover?

You must satisfy the following conditions when applying to increase your cover or apply for new cover:

- you must be a member of Australian Ethical Super, and
- aged 15 or over and under 65.

How much cover can you apply for?

You can tailor the amount of cover to suit your personal circumstances by applying for a fixed dollar amount of:

- · Death Cover; or
- Death and TPD Cover.

The maximum amount of cover that you can apply for is:

- · Death Cover: Unlimited
- Terminal Illness Cover: \$5 million (this forms part of the Death Cover)
- TPD Cover: \$5 million

4 Fixed Cover

Applying for Fixed Cover

To apply for new additional Fixed Cover, you can apply electronically in the Insurance Cover section of your online member account. You can also apply by completing the Insurance Application Form available at australianethical.com.au/super/pds-forms/.
You should refer to the Super Additional Information Booklet for additional information regarding your online account.

Subject to your personal circumstances and the amount of cover you're applying for, you may be asked to provide additional personal information to enable our Insurer to complete their assessment.

When assessing your application, the Insurer may:

- Accept cover: This means the insurance cost and terms and conditions detailed in the most recent version of this Insurance Guide will apply to your cover.
- 2. Accept cover with conditions: This means our Insurer may apply certain restrictions and limitations on your Fixed Cover. They may also apply a higher insurance premium, called a premium loading, in recognition of the increased risk they've taken by accepting your application for cover. The premium loading will apply the base premiums calculated in accordance with the most recent version of this Insurance Guide.
- 3. **Decline cover:** This means you won't be eligible to receive the cover you've applied for.

If the Insurer declines cover, any existing cover that you already have will still apply on the terms that existed before the application for Fixed Cover was made.

Uninsurable occupation

When assessing your occupation the insurer will apply their standard underwriting guidelines to determine the risk. Some occupations are more hazardous than others which means insurance cover is not available for people working in those occupations.


When does Fixed Cover start?

Fixed Cover will start on the date the Insurer accepts cover. There is also a 90 day cooling off period for new Fixed Cover. If you have been accepted by the Insurer for new Fixed Cover but you have changed your mind and you wish to decline our offer, you must notify us within 90 days of the Insurer's acceptance. The cover will then be deemed never to have started and all insurance premiums paid during the cooling off period will be refunded.

However, if you do not have enough money in your super account to pay premiums for 90 days after Fixed Cover started, the acceptance of the Fixed Cover will be void from the date it was accepted and Fixed Cover will be deemed to have never started.

Decrease Fixed Cover

You can decrease your Fixed Cover at any time by setting a lower amount. You can do this electronically by going to the 'Manage my insurance' section of your online member portal or by completing the Insurance Variation form available at australianethical.com.au/super/pds-forms/



5 Additional important information about Death and Death & TPD Cover

Life Events Cover

Some events in life make us consider our financial needs and in some cases, the needs of our dependents.

When one of the following Life Events occurs, you can increase your **Default** or **Fixed** Death and TPD Cover without having to provide medical information.

You can only apply for Life Events Cover once in any 12 month period, so long as you meet the eligibility conditions. You'll need to provide the following documentation to confirm your life event:

Life Event	Evidence required
You get married; or registers a de facto relationship	A certified copy of the marriage certificate which must be recognised as valid under <i>Marriage Act</i> 1961 (Cth), or a certified copy of the de facto registration certificate
You get divorced; or registers a separation from a registered de facto relationship	A certified copy of a Decree Nisi (divorce order), or a certified copy of the separation order.
You become a parent, including where you adopt a child	A certified copy of the child's birth certificate or adoption certificate with you appearing as a parent.
You take out a mortgage on a newly purchased property or parcel of land where you intend to reside immediately after the purchase or immediately after building a house on the land	A certified copy of all of the following: statement of the loan; and stamped front page of the contract of sale; and statutory declaration confirming the purchased property will be your primary residence
Your spouse or de facto partner dies	A certified copy of the death certificate

You can increase your Death and TPD Cover by up to the lesser of:

- an amount equal to 25% of your existing cover;
- \$200,000; or
- the amount of mortgage (if applicable).

If you have Default Cover, the increase in cover will be converted to a multiplier equivalent to the amount of cover that you have applied for under Life Events Cover, rounded down to the nearest 0.05.

If you have Death only cover, you can only apply to increase your Death only cover. If you have Death and TPD Cover, the increase will apply to both your Death and TPD Cover at the same level.

Applying for Life Events Cover

You will be eligible to receive Life Events Cover if:

- · you have Death only or Death and TPD Cover with us;
- your application for increased cover, plus the evidence in the table, is made within 60 days after the date of your life event or 30 days after we issued the first periodic member statement to you following the Life Event, whichever is later;
- you have not increased your cover under a Life Event more than twice before;
- · your cover hasn't been cancelled;
- you have not received, nor are entitled to receive, a Death, Terminal Illness or TPD benefit from any source, or diagnosed with a Terminal Illness; and
- you have not been previously declined for additional insurance with us.

To apply for Life Events Cover, you can complete the Insurance Variation Form available at australianethical.com.au/super/pds-forms/

When does Life Events Cover start?

Life Events Cover will start on the date the Insurer accepts your application. Insurance premiums will also increase as a result of the increase in cover.

5 Additional important information about Death and Death & TPD Cover

If you are not in active employment at the time you increase your cover, your increased cover will be restricted by new events cover limitations until you are in active employment for 30 consecutive days. Any limitation, restriction or loading that applies to your existing Death and TPD Cover will also apply to the increased cover.

See page 32 onwards for more details on any limitations and exclusions that may apply to your cover.

Interim Accident Cover – Death and TPD insurance cover

You are provided with Interim Accident Cover while the Insurer assesses your application for Death only or Death & TPD Fixed Cover. This means that if you die or become totally and permanently disabled as a result of an accidental *injury* before the Insurer finalises their assessment of your application, the Death or TPD benefit you receive will be the lesser of:

- the amount of cover that you have applied for (including any existing cover); and
- \$1,500,000.

What is an accidental injury?

An accidental *injury* is bodily *injury* caused solely and directly by accidental, external and visible means, independent of any other cause.

If you're applying for both Death and TPD Cover and become eligible for a benefit, we'll only pay for either Death or TPD, not both.

Interim Accident Cover ends on the earlier of the date:

- the application is withdrawn by you or is closed by the Insurer due to non-receipt of outstanding requirements;
- the Insurer notifies their decision on the application;
- 90 days from the date the Insurer receives the application;

- · cover otherwise ends under this policy; and
- · this policy terminates.

If a benefit has been paid during the interim accident period then any insurance application will be cancelled and you will not be able to apply for cover.

When does Death and TPD insurance cover end?

Your Death and TPD Cover will end on the earliest of:

- the date when premiums remain unpaid for a period of 90 after the premium due date (unless your account has not received any monies since you joined the fund, in which case cover ceases on the date it started as if it had never commenced);
- the date your super account is inactive for a continuous period of 16 months and you haven't made a valid election to keep your cover;
- the date you notify Australian Ethical Super that you wish to cancel your cover;
- the date you cease to be a member of Australian Ethical Super;
- the date you are paid a Terminal Illness benefit.
 However, if your Death Cover is greater than the Terminal Illness benefit paid to you, your Death Cover will be reduced by the Terminal Illness benefit;
- the date you are paid a TPD benefit. However, if your Death Cover is greater than the TPD benefit paid to you, your Death Cover will continue; and will be reduced by the TPD benefit;
- the date you commence duty with the military services of any country (other than the Australian Armed Forces Reserve and you are not on active duty outside Australia);
- the date you reach the age of 70; or
- · the date the policy terminates.

Additional important information about Death 5 and Death & TPD Cover

Can I restart my Death and TPD insurance cover after it ends?

Yes - in some circumstances, depending on how your cover ended.

How did your cover end? How to restart cover? When will cover restart? Cover ended because You can restart cover by making a Cover will automatically restart from your premiums remain contribution or rollover into your super the date it ended if we receive enough unpaid for a period of 90 account, as long as you do this within funds to pay all outstanding premiums within 30 days of cover ending, so there days after the premium 30 days of cover ending. You will need to have enough funds to cover are no gaps in cover. due date. your premiums owing since the last Your cover arrangements will remain the successful premium deduction. same as they were before they ended. However, if you are not in active employment on the date cover restarts, your cover may be restricted by new events cover limitations (See page 33 for more details). Cover ended because you You can restart cover once you are Cover will automatically restart from the commenced duty with the no longer on duty with the military date you are no longer on duty with the military services services, as long as the period of duty is military services. There will be gaps in no longer than 12 months. If your period cover during the time you were on duty of duty with the military services is more with the military services. than 12 months, you won't be able to Your cover arrangements will remain the restart cover. same as they were before they ended. You will need to make sure that your However, if you are not in active account has enough money to pay for employment on the date cover restarts, insurance premiums. your cover may be restricted by new events cover limitations (See page 33 for more details). Cover ended because You can restart cover by applying to us When cover restarts will depend on your account is inactive for within 60 days of cover ending. when we receive your application to a continuous period of 16 restart cover: You will need to make sure that your

months and you haven't made a valid election to keep your cover

account has enough money to pay for insurance premiums.

To reinstate your cover, please complete the Insurance Opt-in form available at australianethical.com.au/ super/pds-forms/

- · If we receive your application within 30 days of cover ending: Cover will restart from the date it ended, so there are no gaps in cover.
- · If we receive your application within 31 to 60 days of cover ending: Cover will restart from the date we receive your valid application to restart cover. There will be gaps in cover and your cover may be restricted by new events cover limitations (See page 33 for more details).

Your cover arrangements will remain the same as they were before they ended.

5 Additional important information about Death and Death & TPD Cover

Cover that ended on 1 April 2020 under Putting Members' Interests First Legislation

If your cover ended on 1 April 2020 because your account balance had not reached \$6,000 or more at least once from 1 November 2019, the Default Death & TPD Cover will be switched on automatically for you without you having to take any action if you meet the following conditions:

- · you are still a member of the Fund; and
- · you are aged 25 and over but under 65; and
- you have had an account balance of \$6,000 or more since 1 April 2020; and
- your account is not an inactive account (where your super account has not received any active contribution for 16 months or more); and
- you haven't previously asked us to cancel your Death and TPD Cover under Australian Ethical Super.

You will be allocated to the occupation category of "Light Manual". There will be a gap in cover between 1 April 2020 and the date your cover restarts when you meet the above conditions. You will not be eligible to apply for increase in cover under the New Member Offer.

Your cover will also be restricted by new events cover limitations (see 33 for more details).

If you do not want your cover to restart automatically or wish to update your occupation category, Please complete the Insurance Variation form available at <u>australianethical.com.au/super/pds-forms/</u>, or see details under section "What if I don't want Default Cover to start?" on page 10.

Income Protection Cover provides a monthly benefit if you are temporarily unable to work due to injury or illness. The monthly benefit starts accruing after your waiting period ends. The maximum time benefits are payable is your benefit period.

Are you eligible for Income Protection Cover?

Income Protection is not provided automatically and you will need to apply for cover subject to the acceptance by the Insurer.

You can apply for Income Protection at any time if you are:

- · Aged 15 or over and under 65;
- A permanent employee or self-employed and working at least 15 hours per week; and
- · Not a casual worker, or short-term contractor under a contract of 6 months or less.

Once you apply and have been accepted for cover, you will continue to hold that cover even if your work circumstances change. However, the maximum period that we will pay you monthly benefits will be restricted to 2 years if you move from permanent employment (or self-employment) to being a casual employee or shortterm contractor.

See page 23 on what happens when you move from permanent employment to becoming a casual employee or short-term contractor.

Your Income Protection options

When applying for Income Protection Cover, you will need to nominate the amount of cover that you want insured, and the benefit period and waiting period. The maximum amount of cover you can nominate is \$30,000 per month.

Regardless of the amount of cover you have at claim time, the benefit payable cannot exceed 85% of your pre-disability income, where 75% of your pre-disability income will be paid to you as income, and the balance of up to 10% paid as a superannuation guarantee contribution. See definition of pre-disability income.

Benefit period

The benefit period is the maximum time over which an Income Protection benefit will be paid starting from the end of the waiting period.

There are three benefit periods to choose from:

- · 2 years;
- 5 years; or
- to age 65.

Refer to the Premium Rate section for more information.

Waiting Period

The waiting period is the time you must be off work due to illness or injury to become eligible for an Income Protection benefit payment.

There are three waiting periods to choose from:

- 30 days;
- 60 days; or
- 90 days.

Refer to the Premium Rate section for more information.

When does Income Protection Cover start?

Your Income Protection Cover will start on the date the Insurer accepts cover.

There is also a 90 day cooling off period for Income Protection Cover. If you have been accepted by the Insurer for Income Protection Cover but you have changed your mind and you wish to decline our offer, you must notify us within 90 days of the Insurer's acceptance. The cover will then be deemed never to have started and all insurance premiums paid during the cooling off period will be refunded.

However, if you do not have enough money in your super account to pay premiums for 90 days after Income Protection Cover started, the acceptance of the Income Protection Cover will be void from the date it was accepted and Income Protection Cover will be deemed to have never started.

Applying for Income Protection Cover

To apply for Income Protection Cover, you can apply electronically by going to the 'Manage my insurance' section of your online account. You can also apply by completing the Insurance Application Form available at australianethical.com.au/super/pds-forms/. You should refer to the Super Additional Information Booklet for additional information regarding your online account.

Subject to your personal circumstances and the amount of cover you're applying for, you may be asked to provide additional information to enable the Insurer to complete their underwriting assessment.

When assessing your application, the Insurer may:

1. Accept cover: This means the insurance cost and terms and conditions detailed in the most recent version of this Insurance Guide will apply to your cover.

- 2. Accept cover with conditions: This means our Insurer may impose certain restrictions and limitations on your Income Protection Cover. They may also apply a higher insurance cost, called a loading, in recognition of the increased risk they've taken by accepting your application for cover. The loading will apply in addition to the costs detailed in the most recent version of this Insurance guide. If a loading, restriction or limitation applies, you'll be advised in the letter regarding the acceptance of your cover.
- 3. Decline cover: This means you won't be eligible to receive the cover you've applied for.

Uninsurable occupation

When assessing your occupation the insurer will apply their standard underwriting guidelines to determine the risk. Some occupations are more hazardous than others which means insurance cover is not available for people working in those occupations.

How much does Income Protection Cover cost?

Your insurance premiums for Income Protection Cover are determined by the amount of cover required, your chosen benefit period and waiting period. The premiums depend on the level of cover, your age, sex at birth, smoker status, occupation category, benefit period and waiting period.

For further information in relation to the cost of cover, refer to the Premium Rate section as set out from page 51 of this guide.

Having the right details will ensure you are being charged the right amount for your insurance cover.

Your insurance premiums change from year to year and typically increase as you get older.

What happens if I move from permanent employment (or self-employment) to being a casual employee or a short-term contractor?

If you become disabled you are no longer a permanent employee or self-employed, and your benefit period is longer than 2 years, you will only be paid a benefit for a maximum of 2 years.

If your work circumstances have changed and you do not anticipate you will meet the criteria for in the future, please advise us in writing so we can update your benefit period and adjust the premium.

No premium refund is available for the period you had cover with a benefit period longer than 2 years but didn't meet the permanent employee or self-employed criteria.

Changing your Income Protection Cover

You can change your Income Protection Cover at any time, including the amount of cover, the waiting period, or the benefit period.

You do not need to provide us with an additional information if you are applying to:

- · reduce the amount of cover; or
- · reduce the benefit period; or
- · increase the waiting period.

The change will be effective from the date we receive and confirm your request.

However, if you are applying for additional Income Protection Cover such as:

- · increasing the amount of cover; or
- · increasing the benefit period; or
- · reducing the waiting period.

you may be asked to provide additional information to enable the insurer to complete their underwriting assessment. The changes to your Income Protection Cover is subject to the Insurer's acceptance. See the section titled Applying for Income Protection Cover on page 22.

Interim Accident Cover - Income Protection

You're provided with Interim Accident Cover while the Insurer assesses your application for Income Protection Cover. This means that if you become totally disabled as a result of an accidental injury before the Insurer finalises their assessment of your application, the Income Protection benefit payment you receive is limited by the lesser of:

- the amount of cover that you have applied for; or
- \$15,000 per month.

What is an accidental injury?

An accidental injury is bodily injury caused solely and directly by accidental, external, and visible means, independent of any other cause.

Interim accident cover ends on the earlier of the date:

- the application is withdrawn by you or is closed by the Insurer due to non-receipt of outstanding requirements;
- · Insurer notifies their decision on the application;
- an Income Protection benefit becomes payable;
- 90 days from the date the Insurer receives the application;
- · cover otherwise ends under this policy; and
- · this policy terminates.

The benefit period and the *waiting period* that apply will be the benefit period and *waiting period* you already have on your existing Income Protection. If you do not have existing Income Protection Cover, the benefit period is 2 years and the *waiting period* is the *waiting period* that you are applying for.

When does Income Protection Cover end?

Your Income Protection Cover will end on the earliest of:

- the date when premiums remain unpaid for a period of 90 after the premium due date;
- the date you turn 65;
- the date your account is inactive for a continuous period of 16 months and you haven't made a valid election to keep your cover;
- the date you notify Australian Ethical Super that you wish to cancel your cover;
- the date you cease to be a member of Australian Ethical Super;
- the date you commence duty with the military services of any country (other than the Australian Armed Forces Reserve and you are not on active duty outside Australia);
- · the date the policy terminates; or
- · your death.

Can I restart my Income Protection Cover after it ends?

Yes – in some circumstances, depending on how your cover ended.

How did your cover end?	How to restart cover?	When will cover restart?
Cover ended because your premiums remain unpaid for a period of 90 days after the premium	You can restart cover by making a contribution or rollover into your super account. You will need to have enough	Cover will automatically start from the date it ended if we receive enough funds to pay all outstanding premiums within 30 days of cover ending, so there are no gaps in cover.
due date.	funds to cover your premiums owing since the last successful premium deduction.	Your cover arrangements will remain the same as they were before they ended.
		However, if you are not in <i>active employment</i> on the date cover restarts, your cover may be restricted by new events cover limitations (see page 33 for more details).
Cover ended because you commenced duty with the military services	You can restart cover once you are no longer on duty with the military services, as long as the period of duty is no longer than 12 months. If your period of duty with the military services is more than 12 months, you won't be able to restart cover. You will need to make sure that your account has enough money to pay for insurance premiums.	Cover will restart from the date you are no longer on duty with the military services. There will be gaps in cover during the time you were on duty with the military services.
		Your cover arrangements will remain the same as they were before they ended.
		However, if you are not in active employment
		on the date cover restarts, your cover may be restricted by new events cover limitations (see page 33 for more details).
Cover ended because your account is inactive	You can restart cover by applying to us within 60 days	When cover restarts will depend on when we receive your application to restart cover:
for a continuous period of 16 months and you haven't made a valid election to keep your cover	of cover ending. You will need to make sure that your account has enough money to pay for insurance premiums. To reinstate your cover, please complete the Insurance Opt-in form available at australianethical.com.au/super/pds-forms/	 If we receive your application within 30 days of cover ending: Cover will restart from the date it ended, so there are no gaps in cover. If we receive your application within 31 to 60 days of cover ending: Cover will restart from the date we receive your valid application to restart cover. There will be gaps in cover. Your cover arrangements will remain the same as they were before they ended.
		However depending on your circumstances, your cover may be restricted by new events cover limitations (see page 33 for more details).

Transferring your insurance from another fund

You may be able to transfer your current Death, Death and TPD or Income Protection Cover from another super fund to Australian Ethical Super without having to provide detailed health information. You can only transfer the cover associated with another super fund.

If your Death and TPD Cover amounts differ your TPD premium rate can be obtained by subtracting the death only rate from the Death and TPD rate.

You can apply to transfer your existing insurance cover from another fund into Australian Ethical Super provided you meet all of the following requirements:

- · your existing insurance cover is provided through another regulated superannuation fund (you need to provide us with a statement as evidence of this);
- · your existing insurance cover is of a similar nature to the cover provided under the Fund's insurance arrangements;
- · you are a member of the Fund; and
- · you complete the prescribed application form, including supporting documents and the Insurer accepts your application to transfer insurance.

Transfer of your existing insurance cover will be subject to acceptance by the Insurer in writing.

If the insurance cover you are seeking to transfer has restrictions (such as loadings or exclusions) then insurance cover accepted for transfer into the Fund will have the same restrictions applied.

The maximum amount of insurance cover that you can transfer to the Fund (together with insurance cover you already hold in the Fund, or have applied to hold) is:

- for Death or Death & TPD: \$1,500,000
- for Income Protection: \$15,000 per month.

Once you transfer your existing Death and TPD Cover to the Fund, your Death and TPD Cover becomes Fixed Cover. You will not be eligible for Default Cover in the future once you have transferred Death and TPD Cover from another fund.

When you transfer your cover, premiums will be determined by various factors including the amount of cover you have, your age, sex at birth, occupation category and smoking status.

After you have received confirmation that your request to transfer your Death, Death and TPD or Income Protection Cover has been accepted, you will need to cancel your cover with the other fund.

To apply to transfer your existing insurance cover you can complete the Transfer of Insurance Cover Form available at australianethical.com.au/super/pds-forms/ or by calling us on 1800 021 227 for further information.

Important...

If the transfer of your insurance cover is accepted, but you continue to hold the insurance cover transferred to Australian Ethical Super elsewhere, then any benefit paid to you under insurances held through Australian Ethical Super will be reduced by the amount of insurance cover that you continue to hold elsewhere that is the subject of your transfer cover application.



Making an insurance claim

We know that when you need to make an insurance claim, it can be at a difficult time for you and your family.

You should notify us as soon as reasonably practicable after an event giving rise to a claim. As a condition of paying an insured benefit the Insurer may require you, your estate or your personal legal representative to:

- · substantiate the claim
- be examined by a *medical practitioner*(s) appointed by the Insurer
- · submit satisfactory proof of age.

If you make a claim under the insurance policy, you will be required to complete claim forms that may ask you for personal, medical and financial information to assist the Insurer to assess your claim. Once you have completed the forms, the Insurer will get in touch with you and identify all the information they need up – front to make a decision. The Insurer will only ask for, and rely on, information and assessments that are relevant your claim.

The Insurer may also require you to attend a medical examination which is arranged and paid for by the Insurer. However, unless agreed otherwise in writing, the Insurer won't pay any other costs related to your attendance for these investigations, including costs of travelling to an appointment or for non-attendance at an appointed examination.

Expect for Income Protection benefits which are paid directly to the member, all other insured benefits payable by the Insurer are paid to the Trustee. If all the requirements of the relevant law are met, the insured benefit and the account balance is then paid to the member by the Trustee.

In some circumstance, the member's account balance may be payable in situations where the insurance claim is declined. Until benefits are paid out, the Trustee will invest all insured benefits in respect of a Death, *Terminal Illness* or TPD claim in the Defensive investment option.

If we identify that you were not eligible to claim against your Default Cover because we have identified that you had been paid a TPD benefit, we will refund your premiums to your account for the period you were ineligible.

Refer to the Super Additional Information Booklet for further information on the Defensive investment option.

For claimants with a non-English speaking background who need assistance in making a claim, we can work with an interpreter from Translating and Interpreting Services (TIS) to help you make the process easier to understand. Please contact us on 1800 021 2271 to ask for an interpreter or for information about the documentation required to make a claim.

Are there any implications if I hold multiple insurance policies?

If you're a member of Australian Ethical Super, you can have more than one super account but you can only have insurance on one account.

If you hold multiple super accounts with other funds, there may be limitations which precludes you from claiming under multiple policies.

When is a Death Benefit Payable?

A Death benefit will be payable if you hold Death insurance cover with Australian Ethical Super on the day you pass away.

If you become *Terminally III* (see definition of *Terminal Illness* below), you may be able to apply for an early release of your Death benefit – this payment is a *Terminal Illness* benefit.

The maximum *Terminal Illness* benefit payable is \$5 million, even if you are insured for a larger amount of Death Cover.

What happens when you have been paid a *Terminal Illness* benefit?

Generally, if you have been paid a *Terminal Illness* benefit, your Death and TPD Cover will be cancelled effective from the date the Insurer determines you are eligible for a *Terminal Illness* benefit, and any premiums that are paid for Death and TPD Cover after it is cancelled will be refunded back to you.

If your Death Cover is higher than \$5 million and you have been paid a *Terminal Illness* benefit, your Death Cover will be reduced by the *Terminal Illness* benefit payment amount and will continue, as Fixed Death Cover, as long as you:

- remain eligible for insurance cover and you are still a member of Australian Ethical Super; and
- have enough money in your super account to pay for insurance premiums.

The reduction in Death Cover will be effective from the date you became eligible for the *Terminal Illness* benefit.

However, you will not be able to make a second claim for *Terminal Illness*.

What is Terminal Illness or Terminally III?

You are considered to be *Terminally III* by the Insurer if you meet both conditions (a) and (b) below:

- a. Two medical practitioners, one of whom specialises in your illness, jointly or separately certifies in writing that despite reasonable medical treatment, the illness will lead to the your death within 24 months of the date of their certification(s); and
- The Insurer is satisfied, on medical or other evidence, that despite reasonable medical treatment, the illness will lead to your death within 24 months of the latest date of the certification(s) referred to in paragraph (a).

Your Terminal Illness must be diagnosed and certification must occur while you're insured for Terminal Illness (which forms part of your Death Cover).

When is a TPD benefit payable?

A TPD benefit will be payable if you hold TPD insurance cover with Australian Ethical Super on the day you meet the Insurer's definition of total and permanent disablement. Different Total and Permanent Disablement definitions will apply depending on your age and work status.

If the Insurer determines that you are eligible to be paid a *Terminal Illn*ess benefit at the same time that you also qualify for a TPD benefit, the higher benefit will be paid. If the amounts of *Terminal Illn*ess benefit and TPD benefit are equal, the benefit that you qualify for first will be paid.

The maximum TPD benefit payable is \$5 million.

What happens when you have been paid a TPD benefit?

Generally, if you have been paid a TPD benefit your Death and TPD Cover will be cancelled effective from the date the insurer determines that you are eligible for TPD benefit, and any premiums that are paid for Death and TPD Cover after cancellation will be refunded back to you.

If your Death Cover is higher than the TPD benefit paid to you, your Death Cover (including *Terminal Illness*) will be reduced by the TPD benefit amount and will continue as Fixed Death Cover, as long as you:

- remain eligible for insurance cover and you are still a member of Australian Ethical Super; and
- have enough money in your super account to pay for insurance premiums.

The reduction in Death Cover will be effective from the date the TPD benefit is paid to you.

Important Note for Death & TPD Insurance - One benefit for one member

The Insurer will only pay the Death, *Terminal Illness* and TPD benefit once whilst you still have Death and TPD insurance cover with Australian Ethical Super.

For example, if you have been paid a *Terminal Illness* benefit under the Australian Ethical Super policy, and you meet the *Terminal Illness* definition a second time later while you are still a member of the *fund* and you have remaining Death Cover, you will not be paid a *Terminal Illness* benefit for a second time. However, you may still be eligible to claim for a death benefit as long as you still have Death Cover.

When is an Income Protection benefit payable?

If you become totally disabled or partially disabled whilst you have Income Protection Cover with Australian Ethical Super, your monthly Income Protection benefit will be payable after the end of the waiting period that applies to you. The Income Protection benefit will only start accruing after the waiting period has ended.

A monthly Income Protection benefit will be paid by the Insurer at the end of each month that you are *totally disabled* or *partially disabled*.

The monthly Income Protection benefit is made up of a *monthly benefit* that is paid to you as *income* (after deducting pay-as-you-go withholding tax) and a *superannuation contribution* benefit that is paid to your super account with Australian Ethical Super.

Benefits payable when you are totally disabled

When you are totally disabled, the monthly Income Protection benefit that is payable is the monthly benefit plus the superannuation contribution monthly benefit.

The *monthly benefit* that is payable to you as income is the lesser of:

- · your monthly cover;
- \$30,000 each month; and
- 75% of your pre-disability income.

The superannuation contribution monthly benefit that is payable to your super account with Australian Ethical Super is the lesser of:

- 10% of your pre-disability income, and
- · the difference between:
 - the monthly benefit; and
 - your monthly cover.

Your *pre-disability income* is generally the *income* that you received for your work in the 12 months prior to you becoming disabled. See the definition of *pre-disability income* on page 42 onwards.

What is totally disabled or total disability?

You are considered totally *disabled* by the Insurer, if solely because of illness or *injury*, you ceased to be *gainfully employed* and you are:

- unable to perform at least one income producing duty of your own occupation;
- under the regular care of, and following the advice of, a medical practitioner; and
- not working, or not capable of working, in your own occupation in a reduced capacity, and you are not working in any other occupation whether paid or unpaid.

If the Insurer considers you to be capable of working in your own occupation in a reduced capacity, then you will not meet the definition of total disability. The Insurer will consider any medical evidence and other factors related to your medical condition. The insurer will also consider whether such work is reasonably available.

Note that your own occupation must be the employment or activity in which you were mostly employed in by an employer (or mostly engaged in if you are *self-employed*) before becoming disabled.

Benefits payable when you are partially disabled

If you are no longer totally disabled but you are still partially disabled and unable to work in your own occupation at full capability, you will still be paid a monthly Income Protection benefit.

The monthly Income Protection benefit is reduced by the *income* that you have earned or could reasonably be expected to earn if you are working to the extent of your capability.

What is partially disabled or partial disability?

You are considered partially disabled by the Insurer, if solely because of illness or injury, you meet all three (3) conditions below:

- unable to work in your own occupation at full capacity but:
 - working in your own occupation in a reduced capacity; or
 - capable of working in your own occupation in a reduced capacity; or
 - working in another occupation; and
- · earning or reasonably capable of earning a current income which is less than your predisability income; and
- · under the regular care of, and following the advice of, a medical practitioner.

Where the Insurer considers you to be capable of working in your own occupation in a reduced capacity, they will consider any medical evidence and other factors related to your injury or illness. They will also consider whether such work is reasonably available.

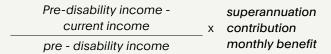
Note that your own occupation must be the employment or activity in which you were mostly employed in by an employer (or mostly engaged in if you are self-employed) before becoming disabled.

The monthly Income Protection benefit that payable to you as income whilst you are partially disabled is calculated by the following formula:

Where:

- Pre-disability income is the monthly income you earned immediately prior to you becoming disabled
- Current income is the actual monthly income you earned, or reasonably expected to earn based on your partial capacity in your own occupation, during the month
- · Monthly benefit is your monthly benefit that you would have received when you were totally disabled

The monthly Income Protection benefit that is payable to your super account with Australian Ethical Super as a superannuation contribution benefit whilst you are partially disabled is calculated by the following formula:



Where:

- Pre-disability income is the monthly income you earned immediately prior to you becoming disabled
- Current income is the actual monthly income you earned during the month
- Superannuation contribution monthly benefit is your superannuation contribution monthly benefit that you would have received when you were totally disabled

Reduction of Income Protection benefits

Your Income Protection benefit will be reduced by the amount of any other disability income, and the commutation of such income, paid or payable as a result of your illness or injury, including any amounts payable:

- i. through workers compensation or similar legislation;
- ii. under statutory or government payments;
- iii. sick leave (paid only);
- iv. in respect of loss of income or loss of earning capacity under legislation or as an award or settlement under common law (whether received as capital or income);
- v. under any statutory accident compensation scheme:
- vi. under any disability, injury or illness policy (other than lump sum total and permanent disablement).

Any amount which is in the form of a lump sum or is exchanged for a lump sum, has a monthly income equivalent of 1/60th of the lump sum over a period of 60 months.

The amount of Income Protection benefits payable to you as superannuation contribution benefits will be reduced by the following amounts:

- a. the amount of any employer superannuation contribution paid to your superannuation account for any period of disability (but does not include employer superannuation contributions paid to you for the work that you have performed whilst partially disabled), and
- the amount of any benefits payable under any other Income Protection policy as replacement of your superannuation contribution entitlements.

If you are not working but the Insurer considers that you are capable of working in your **own occupation** in a reduced capacity and that work is reasonably available, you will be considered "partially disabled" and your Income Protection benefits will be assessed under partial disability. The monthly benefit that is payable as income to you will be reduced by the amount of income that, in the opinion of the Insurer, you could reasonably be expected to earn in your own occupation whilst disabled. See details under Benefits payable when you are partially disabled on page 29.

Any months in which the Income Protection benefit is reduced or calculated to be \$0 will be counted towards the maximum benefit period when determining when benefits stop.

Getting help with returning to work

If your return to work is likely to be accelerated by a rehabilitation program (that is approved by the Insurer), the cost of the program may be met by the Insurer, up to a maximum amount of six times the *monthly benefit* plus superannuation contribution monthly benefit.

Keeping up with inflation

If you have a benefit period that is 5 years or to age 65, and we've been paying you an Income Protection benefit for 12 consecutive months, we'll increase your Income Protection benefit by the lesser of:

- · the consumer price index; or
- 5%.

We'll continue to apply this increase annually as long as we're paying you an Income Protection benefit, as long as your monthly Income Protection benefits does not exceed \$30,000 per month.

When do monthly Income Protection benefits stop?

Your monthly Income Protection benefits start on the day after the *waiting period* and will be paid until the earliest of the following:

- · you are no longer disabled;
- the end of the benefit period. However, if on the date of disablement you are not in permanent employment or self-employment, the maximum period benefits will be paid is 2 years. In this case, there will be no refund of premiums for any period you are not in either permanent employment or self-employment;
- where you are overseas when Income Protection benefits are paid and you refuse to return to Australia after the Insurer has requested you to do so;
- · you reach age 65;
- · your Death.

What happens if you relapse?

If you recover while receiving Income Protection benefit payments, your payments will stop.

If your condition relapses and you become disabled again within six months due to the same cause or a related cause, your previous claim will continue and there is no further waiting period. If your condition relapses more than six months after you were last totally disabled or partially disabled, normal waiting periods apply.

The period in which benefits were paid previously will form part of the maximum benefit period for the relevant condition.

The maximum length of time an Income Protection benefit will paid for the same or related cause is the maximum benefit period. This is regardless of how often you're disabled due to this cause.

If you die while receiving an Income Protection benefit

Your monthly Income Protection benefit payments will end and a final lump sum equal to three times the monthly benefit plus the superannuation contribution monthly benefit will be paid.

Multiple claimable conditions

If you suffer multiple claimable conditions or have a separate claimable condition arise while on claim, you are only able to claim all the conditions for the maximum benefit period only.

Example: A person on a 2 year benefit period suffers from a bad back and a bad knee. They make a claim for the bad back and subsequently recovers from the bad back after benefits have been paid for 2 years.

The person continues to be afflicted by the bad knee and has yet to return to work. No further benefits will be payable for the concurrent disability due to the bad knee after benefits have been paid for 2 years.

No premiums whilst you receive Income Protection benefits

While a benefit is being paid, the Income Protection premiums due at that time will be waived.

Income Protection benefits will be paid for a maximum of 12 months while you're living outside of Australia. You may be required to return to Australia if your disability continues beyond the 12-month period in order for benefits to continue being paid.

Limitations and exclusions to your cover

Exclusions – Death and TPD insurance (applicable for Default and Fixed Cover)

No insurance benefit will be paid to you if an illness or *injury* which results in your Death or Total and Permanent Disablement is caused by war outside of Australia.

Exclusions - Income Protection insurance

No benefits are payable if your *injury* or illness is a result of any of the following:

- intentional self-inflicted injury or attempted suicide
- · war; and
- normal and uncomplicated pregnancy, caesarean birth, threatened miscarriage, participation in in-vitro fertilisation or other medically assisted fertilisation techniques and normal discomforts of pregnancy, including but not limited to morning sickness, backache, varicose veins, ankle swelling and bladder problems.

The Insurer will not pay for any rehabilitation program to assist with return to work where that program provides 'hospital treatment' or 'general treatment' within the meaning of the Private Health Insurance Act 2007 or any other program which might cause this policy to cease to be exempt from the National Health Act 1953, Health Insurance Act 1973 or Private Health Insurance Act 2007, Private Health Insurance (Prudential Supervision) Act 2015 or any succeeding legislation in connection with health insurance.

Sanctions

No benefit will be payable where the payment would expose our insurer, Australian Ethical Super, or a member to any sanction, prohibition or restriction under the United Nations resolutions or the trade or economic sanctions, laws or regulations of the European Union, Australia or United States of America.

New events cover limitations

New events cover limitations may apply to your insurance cover, depending on how you received your insurance cover and your circumstances when cover started, restarted or increased.

In most cases, new events cover limitations will apply for a minimum period of time and will be removed when you meet certain conditions at the end of that minimum period.

How did you get cover?	When will new events cover limitations apply	How long will new events cover limitations apply
You receive Default Cover	New events cover limitations will apply if all of the following (i) to (iv) applies to you:	New events cover limitations will apply for the
within 120 days of joining Australian Ethical Super	 i. you have been in active employment for the first 30 consecutive days of Default Cover starting; and 	first 30 consecutive days of Default Cover starting.
·	ii. an employer contribution is received within the first 120 days of you joining Australian Ethical Super; and	
	iii. within the 6 month period before your cover starts, you were not:	
	 diagnosed with or had experienced symptoms of, or seeking medical opinion for, under investigation or advised to undergo investigations for a degenerative condition; or 	
	 absent from work, or on restricted duties or hours, for more than 7 consecutive working days due to <i>injury</i> or <i>illness</i>, and 	
	iv. before your cover starts, you were not diagnosed with a Terminal Illness or had not received, or were entitled to receive, a TPD or Terminal Illness benefit from any source.	
	New events cover limitations will apply if either of the following (i), (ii) or (iii) applies to you:	New events cover limitations will apply for the
i	 i. you were not in active employment for the first 30 consecutive days of Default Cover starting; or 	first 24 months after Default Cover starts, as long as you are in active employment
	 ii. we did not receive an employer contribution for you within the first 120 days of you joining Australian Ethical Super; or 	for the final 30 consecutive days before the 24 month period expires.
	iii. within the 6 month period before your cover starts, you were:	If you were not in active employment for the entire
	 diagnosed with or had experienced symptoms of, or seeking medical opinion for, under investigation or advised to undergo investigations for a degenerative condition; or 	final 30 consecutive days before the 24 month period expires, new events cover limitations will continue to apply until you have been in
	 absent from work, or on restricted duties or hours, for more than 7 consecutive working days due to <i>injury</i> or <i>illness</i>. 	active employment for 30 consecutive days.
	Before your cover starts or restarts, if you were diagnosed with a <i>Terminal Illness</i> or you had received or was entitled to receive a <i>Total and Permanent Disablement</i> or <i>Terminal Illness</i> benefit from any source.	New events cover limitations will apply for th life of your membership.

How did you get cover?	When will new events cover limitations apply	How long will new events cover limitations apply
You receive Default Cover	New events cover limitations will apply if all of the following (i) to (iv) applies to you:	New events cover limitations will apply for the
after 120 days have passed since joining	 i. you have been in active employment for the first 30 consecutive days of Default Cover starting; and 	first 30 consecutive days of Default Cover starting.
Australian Ethical Super	 ii. an employer contribution is received in the 120 days before your cover starts; and 	
	iii. within the 6 month period before your cover starts, you were not:	
	 diagnosed with or had experienced symptoms of, or seeking medical opinion for, under investigation or advised to undergo investigations for a degenerative condition; or 	
	 absent from work, or on restricted duties or hours, for more than 7 consecutive working days due to <i>injury</i> or illness; and 	
	iv. before your cover starts, you were not diagnosed with a Terminal Illness and had not received, or were entitled to receive, a TPD or Terminal Illness benefit from any source.	
	New events cover limitations will apply if either of the following (i), (ii) or (iii) applies to you:	New events cover limitations will apply for the
	 i. you were not in active employment for the first 30 consecutive days of Default Cover starting; or 	first 24 months after Default Cover starts, as long as you are in active employment
	ii. we did not receive an <i>employer contribution</i> for you in the 120 days before your cover started; or	for the final 30 consecutive days before the 24 month period expires.
	iii. within the 6 month period before your cover started, you were:	If you were not in active employment for the entire
	 diagnosed with or had experienced symptoms of, or seeking medical opinion for, under investigation or advised to undergo investigations for a degenerative ex 	final 30 consecutive days before the 24 month period expires, new events cover limitations will continue to
	 absent from work, or on restricted duties or hours, for more than 7 consecutive working days due to <i>injury</i> or illness. 	apply until you have been in active <i>employment</i> for 30 consecutive days.
	Before your cover starts, you were diagnosed with a Terminal Illness or you had received or was entitled to receive a Total and Permanent Disablement or Terminal Illness benefit from any source.	New events cover limitations will apply for the life of your membership.

How did you get cover?	When will new events cover limitations apply	How long will new events cover limitations apply
Your Death and TPD Cover is increased under Life Events Cover	If you were not in active employment on the day your cover is increased.	New events cover limitations will apply only to the increased amount until you have been in active employment for 30 consecutive days.
		For example: John has \$70,000 in fixed Death only cover and was accepted for an increase of \$10,000 Death only cover under Life Events Cover.
		However, John was not in active employment on the day his Life Events Cover increase was accepted. The additional \$10,000 Death only cover will be subject to new events cover limitations until John is in active employment for 30 consecutive days.
Your Default Cover is increased under New Member Offer	If your Default Cover is already subject to new events cover limitations.	New events cover limitations that applied to your Default Cover will also apply to the increased cover until they are removed according to their terms.
Your insurance cover restarts after it was cancelled because:	If you were not in active employment on the day your cover restarts.	New events cover limitations to apply to the cover that restarts until you have been in active employment for 30 consecutive days.
 you had joined the military services or 		
you did not pay premiums		

How did you get cover?	When will new events cover limitations apply	How long will new events cover limitations apply
Your insurance cover restarts between 31-60 days of it being cancelled because your account was inactive for 16 months or more	New events cover limitations will apply if both of the following (i) and (ii) applies to you:	New events cover limitations to apply to the cover that restarts until you have been in active employment for 30 consecutive days.
	 i. you were not in active employment on the date your cover restarts; and 	
	 ii. an employer contribution is received within 60 consecutive days either immediately before or after the date your cover restarts. 	
	New events cover limitations will apply if both of the following (i) and (ii) applies to you:	New events cover limitations will apply for the first 24 months after Default Cover starts, as long as you are in active employment for the final 30 consecutive days before the 24 month period expires.
	you were in active employment on the date your cover restarts; and	
	ii. we did not receive an <i>employer</i> contribution for you within 60 consecutive days either before or after the date your cover restarts.	
		If you were not in active employment for the entire final 30 consecutive days before the 24 month period expires, new events cover limitations will continue to apply until you have been in active employment for 30 consecutive days.
	tarts within 30 days of it being cancelled because your accou ue to a valid election being provided, no active employment t	
Your insurance cover increased on 14 October 2020 because you transitioned to the new Default Cover	If you were not in active employment on 14 October 2020	New events cover limitations apply to the increased amount until you have been in active employment for 30 consecutive days.
		However, if the cover you had before 14 October 2020 is subject to a longer period of new events cover limitations, the longer period will apply.

Worldwide cover

Once your cover starts, you are covered anywhere in the world. You are not required to advise us or the insurer before you travel overseas.

However, if you make a claim whilst you are overseas, you may be required to return to Australia for assessment. This will be at your expense.

Any payments made under the insurance policy must be made in Australia and in Australian currency.

Income Protection benefits will be paid for a maximum of 12 months while you're living outside of Australia. You may be required to return to Australia if your disability continues beyond the 12 month period in order for benefits to continue being paid.

Cover whilst on leave without pay

Your insurance cover will continue on the same terms and conditions if you go on leave without pay. There's no time limit on absence from work for your insurance cover as long as your cover hasn't ended.

However, if you are on leave without pay for more than 24 months and you have TPD insurance cover, different TPD definitions will apply to you. Refer to the definitions section of the Insurance Guide.

If you are on leave without pay and become totally disabled, Income Protection benefit payments won't start until the later of your specified return to work date that your employer has approved prior to you going on leave, or the end of your waiting period. If you have been on leave without pay for less than 12 months when you became totally disabled, the Income Protection benefit that is payable will be based on your income prior to you going on leave.

Occupation categories

The cost of insurance cover will depend on your occupation and the type of work you do.

There are 5 different occupation categories that we offer to our members:

- · Professional;
- · White Collar;
- · Light Manual;
- · Manual; and
- · Heavy Manual.

Generally, the more manual the occupation is, the more you pay for insurance.

It is very important that we correctly record your occupation category as it will directly impact your insurance fees.

This is why we will ask you a series of questions to determine your occupation category when you first join Australian Ethical Super.

You can also update your occupation category at any time electronically by going to the 'Manage my insurance' section of your online member account, or in writing by completing the Insurance Variation Form available at australianethical.com.au/super/pds-forms/

When you change your occupation category, it will be applied to all insurance cover you hold with us (including any Death, Death and TPD and Income Protection Cover) and the cost of insurance many also change.

If you have not provided you occupation category, you will be classified under **Light Manual**. We will review this every now and then to ensure that this is appropriate for our members.

The table on the next page describes how your occupation category will be determined.

If you don't tell us your occupation, you will be classified under Light Manual. Please log into the member portal to update your occupation category.

Are the duties of your regular occupation limited to professional, managerial, administrative, clerical, secretarial or similar 'white collar' tasks which do not involve manual work or teaching, and are undertaken entirely within an office environment (excluding travel time from one office environment to another)?

If you answered yes to all three questions, your occupational category may be Professional.

Is the income you earn from your regular occupation greater than \$100,000 per annum?

Do you either hold tertiary qualifications or are you a registered member of a professional institute or governing body in relation to your profession, or do you work as a member of the executive leadership team with your employer?

Are the duties of your regular occupation limited to professional, managerial, administrative, clerical, secretarial or similar 'white collar' tasks which do not involve manual work or teaching, and are undertaken entirely within an office environment (excluding travel time from one office environment to another)?

If you answered yes to this question, your occupational category may be White Collar.

Are you either performing light manual skilled work or trade qualified working in a non-hazardous industry*?

*Trade qualified working in a non-hazardous industry can include:

- · Qualified tradespeople such as electricians or carpenters working in a domestic environment
- Trade occupations in an office environment such as equipment repair person
- · Occupations involving light manual work such as Café owner, retail sales or travelling sales-person
- Technical occupations requiring field work greater than 20% involving light manual work such as insurance assessor, building inspector or surveyor
- · Occupations involving the supervision of manual work such as building foreman

If you answered yes to this question, your occupational category may be Light Manual.

Do you perform moderate to heavy manual work or operate heavy machinery, and you hold tertiary or trade qualifications relevant to your current occupation, and you do not work in high risk occupations^?

If you answered yes to this question, your occupational category may be Manual.

^High risk occupations can include:

- · Working at heights or underground
- · Working in any occupation that exposes you to danger, such as firefighter or pilot
- Working with firearms, such as police officers
- · Working in heavy manual occupations that does not require tertiary or trade qualifications such as labourer, warehouse worker, brick layer, factory worker
- · Working as an inter-state bus or truck driver

If you answered no to this question, your occupational

category will be Heavy Manual.

Cancelling insurance

When you cancel your insurance, you will no longer be insured for that benefit through the Fund. We recommend that you speak with a financial adviser or with us about your insurance needs before making this decision.

You cannot cancel your Death Cover without cancelling your TPD Cover. However, you can cancel your TPD Cover and continue to hold Death only Cover. If you have Default Cover and you cancel your TPD Cover, your Death only cover will be converted to Fixed Cover.

When you cancel your insurance, the cancellation is immediate and effective from the date that the Fund receives this request. We will confirm in writing, the type of cover cancelled and the date which your cover stopped.

Once you cancel your insurance, you will not be eligible to make a claim for an illness or injury that occurs after the effective date of your cancellation.

If you opt out of Default Cover before commencing or cancel your insurance cover through the Fund, and require insurance in the future, you will be required to complete a series of questions regarding your health and is subject to approval by the insurer. It is possible that your application will not be accepted or will be accepted with conditions such as loadings and/or exclusions.

You can cancel your insurance at any time electronically by going to the 'Manage my insurance' section of your online member account, or by calling us on **1800 021 227** or in writing by email.

Note - if you are cancelling your insurance because you are transferring cover or replacing cover, we recommend that you don't cancel your cover with us until you are notified that the other cover has been approved.

Corporate plans

This Insurance Guide does not apply to you if you have insurance with Australian Ethical Super through an employer arrangement. You would be advised if this applies to you and you would have received a separate Insurance Guide.

Trustee's responsibility

Although the Trustee manages the group insurance arrangements, we do not guarantee the payment of an insured benefit.

The duty to take reasonable care not to make a misrepresentation

When you apply for life insurance, we will ask you a number of questions.

Our questions will be clear and specific. They will be about things such as your health and medical history, occupation, income, lifestyle, pastimes, and other insurance.

Care must be taken to answer all questions we ask as part of your insurance application honestly and accurately.

Otherwise, you may not be able to rely on your insurance when it's needed the most.

The answers given in response to our questions are very important. We use them to decide if we can provide cover to you and, if we can, the terms of the cover and the premium we will charge.

The duty to take reasonable care

When applying for insurance, there is a duty to take reasonable care not to make a misrepresentation.

A misrepresentation could be made if an answer is given that is false, only partially true, or that does not fairly reflect the truth. This means when answering our questions, you should respond fully, honestly and accurately.

The duty to take reasonable care not to make a misrepresentation applies any time you answer our questions as part of an initial application for insurance, an application to extend or make changes to existing insurance, or an application to reinstate insurance.

You are responsible for all answers given, even if someone assists you with your application.

We may later investigate the answers given in your application, including at the time of a claim.

Consequences of not complying with the duty

If there is a failure to comply with the duty to take reasonable care not to make a misrepresentation, it can have serious consequences for your insurance, such as those explained below:

Potential consequences	Additional explanation	Impact on claims
Your cover being avoided	This means your cover will be treated as if it never existed	Any claim that has been made will not be payable
The amount of your cover being changed	Your cover level could be reduced	If a claim has been made, a lower benefit may be payable
The terms of your cover being changed	We could, for example, add an exclusion to your cover meaning claims for certain events will not be payable	If a claim has been made for an event that is now excluded, it will not be payable

If we believe there has been a breach of the duty to take reasonable care not to make a misrepresentation, we will let you know our reasons and the information we rely on and give you an opportunity to provide an explanation.

In determining if there has been a breach of the duty, we will consider all relevant circumstances.

The rights we have if there has been a failure to comply with the duty will depend on factors such as what we would have done had a misrepresentation not been made during your application process and whether or not the misrepresentation was fraudulently made.

If we decide to take some action on your cover, we will advise you of our decision and the process to have this reviewed or make a complaint if you disagree with our decision.

Guidance for answering our questions

When answering our questions, please:

- Think carefully about each question before you answer. If you are unsure of the meaning of any question, please ask us before you respond.
- · Answer every question that we ask you.
- Do not assume that we will contact your doctor for any medical information.
- Answer truthfully, accurately and completely. If you are unsure about whether you should include information, please include it or check with us.
- Review your application carefully. If someone else helped prepare your application (for example, your adviser), please check every answer (and make corrections if needed) before the application is submitted.

Other important information

Your application for cover will be treated as if you are applying for an individual 'consumer insurance contract'. For this reason, the duty to take reasonable care not to make a misrepresentation applies.

Before your cover starts, we may ask about any changes that mean you would now answer our questions differently. As any changes might require further assessment or investigation, it could save time if you let us know about any changes when they happen.

If after the cover starts, you think you may not have met your duty, please contact us immediately and we'll let you know whether it has any impact on the cover.

It's important that you understand this information and the questions we ask, so if you have any queries please contact us on **1800 021 227**.

Dispute resolution and complaints

We welcome your enquiries and comments. If you are not satisfied with any aspect of our service, please contact us **1800 021 227** or send us an email to members@australianethical.com.au

We will review your complaint and seek to resolve it as soon as possible.

If we do not resolve your complaint to your satisfaction, you can complain to the following external dispute resolution body, at no charge to you:

W: www.afca.org.auE: info@afca.org.auT: 1800 931 678

Tax deductions

Insurance premiums are a tax deduction to the Fund because they are deducted from your superannuation account and not paid by you as an individual. As such, you cannot claim personal tax deductions for this cost.

The benefit of any tax deductions for premiums paid by you for insurance held in the Fund will be credited to your superannuation account.

Tax payable on benefits paid out

Death and Death & TPD benefits

As the insurance cover is part of a superannuation plan, any benefits payable are treated as superannuation death or permanent disablement benefits and are taxed as such when paid out.

You should refer to the Super Additional Information Booklet for information about the taxation of superannuation.

Income Protection benefits

The benefits paid under Income Protection insurance are paid as taxable *income*, similar to salary and wages. Any payments will be made once payas-you-go withholding tax has been deducted.

The statements regarding taxation are correct at the time of publishing this guide however they may have changed since that time. As such, we strongly recommend that you seek the advice of a qualified taxation agent in relation to your own circumstances.



In the below definitions table, "we", "us" and "our" refers to the Insurer, MetLife.

Active contribution

An amount received by the Fund that we determine is sufficient for a member's account to avoid becoming 'inactive' under the Superannuation Industry (Supervision) Act 1993 (Cth) for the purpose of providing insurance.

Active employment

You are considered to be in active employment by the Insurer if you are:

- · gainfully employed and not absent from work, or on leave, due to illness or injury; and
- actively performing or capable of performing all duties of your occupation for at least 35 hours per week (even if you are not working 35 hours per week), free from any limitation due to illness or injury; and
- · not in receipt of, or entitled to claim, income support benefits from any source including, but not limited to, worker's compensation benefits, statutory motor accident benefits or disability income benefits (including government support benefits of any kind).

Current income


The monthly amount:

- · you earned as a result of your own personal exertion whilst you are disabled; and
- where the Insurer is calculating partial disability benefit, the amount of income that, in the Insurer's opinion, you could reasonably be expected to earn in your own occupation whilst disabled.*

*Where the Insurer assesses the amount of income that you could reasonably be expected to earn in your own occupation, it will consider any medical evidence and other factors related to your medical condition. The Insurer will also consider whether such work is reasonably available.

Note that your own occupation must be the employment or activity in which you were mostly employed in by an employer (or mostly engaged in if you are self-employed) before becoming disabled.

Where the Insurer assesses the amount of income that the insured member could reasonably be expected to earn in their own occupation, we will consider any medical evidence and other factors related to the insured member's injury or illness. We will also consider whether such work is reasonably available.



Date of disablement - Total and Permanent Disablement

The later of:

- the date you were examined by a medical practitioner who certifies in writing that you
 are disabled from work due to the illness or injury which is the principal cause of your
 total and permanent disablement claim; and
- ii. the date you ceased work.

The Insurer may use an earlier date if you consulted a *medical practitioner* and was certified disabled from work within 7 days of you ceasing all work, in which case the *date* of *disablement* is the day you ceased all work.

However, if you were not gainfully employed and were engaged in *domestic duties*, the date of *disablement* means the later of:

- the date you were examined by a medical practitioner who certifies in writing that you
 are disabled from work due to the illness or injury which is the principal cause of your
 total and permanent disablement claim; and
- ii. the date you cease all domestic duties.

The Insurer may use an earlier date if you consulted a *medical practitioner* and was certified disabled from *domestic duties* within seven days of you ceasing all *domestic duties*, in which case the *date of disablement* is the day you ceased all *domestic duties*.

Date of disablement – Income Protection

The later of:

- i. the date you were examined by a *medical practitioner* who certifies in writing that you were *totally disabled* from work due to the *illness* or *injury*, and
- ii. the date you ceased all work.

The Insurer may use an earlier date if you consulted a *medical practitioner* and was certified *totally disabled* within 7 days of you ceasing all work, in which case the *date of disablement* is the day you ceased all work.

De facto relationship

A relationship between two persons (whether of the same sex or different sex) who, although not legally married to each other, live with each other on a genuine domestic basis in a relationship as a couple.

Degenerative conditions

The following list of *degenerative* conditions is used to determine whether your Death and Total and Permanent Disablement Cover is restricted by new events limitation:

- Parkinson's disease;
- · Dementia;
- arthritis including rheumatoid arthritis;
- · osteoporosis;
- · motor neurone disease;
- · multiple sclerosis; or
- · muscular dystrophy.

Domestic Duties

Has the meaning of either (a) or (b):

- a. Full-time unpaid domestic duties at home performed by a person who, in the Insurer's opinion, has elected to cease gainful employment and who is not actively seeking gainful employment. Full-time unpaid domestic duties include:
 - purchasing cleaning items and cleaning the family home;
 - laundering and ironing clothing items for the household; and
 - purchasing food items and preparing meals for the household.
- b. Child rearing at home performed by a person who is not actively seeking gainful employment.

Employer contribution

Employer Contribution means an on-time mandated superannuation guarantee or award contribution made to the Fund for you by your employer.

Gainful **Employment**

Employment or self-employment for gain or reward in any business, trade, profession, vocation, calling, occupation or employment.

Illness

Sickness, disease or disorder

Income

The income definition that applies to you will depend on whether you are self-employed or not.

If you have multiple employment arrangements within the 12 month period immediately prior to becoming disabled (for example, where you are employed by an employer in permanent employment and also working as self-employed on the side), the salary, wages or share of earnings from the different employment arrangements within that 12 month period is combined to determine your income.

If you are not self-employed:

Income means the total monthly value of wages or salary received by you from your employer for your personal exertion (including any overtime, commission, bonuses and shift allowances).

The total monthly value is averaged over the most recent 12 months immediately before you become disabled, except:

- if you were employed in permanent employment immediately prior to becoming disabled but for less than 12 months, then the total wages or salary will be averaged over the actual period you were in permanent employment leading up to the day you became disabled
- if you were unemployed or not employed in permanent employment immediately prior to becoming disabled, the total wages or salary will be averaged over the period from when you were last employed within the 12 months immediately prior to you becoming disabled up to the date you became disabled, subject to a minimum averaging of 6 months
- if you were on employer approved leave immediately prior to becoming disabled, the total wages or salary will be averaged over the period commencing 12 months immediately before you commenced that period of leave
- if you were employed in any other basis other than permanent employment immediately prior to becoming disabled, a minimum averaging of 6 months will apply.

Income (continued)

Income does not include mandated *superannuation* contributions, profit distributions (or any income that doesn't cease when you cease work), and any other non-regular payments.

If you are self-employed:

The average monthly share of earnings (being gross revenue generated by the business as a result of your personal exertion less business expenses) received by you in a month, calculated over the previous 12 months prior to you becoming *disabled*.

Income does not include investment income, mandated superannuation contributions and any component of the insured member's income that does not cease upon you ceasing work.

For example, John is the sole business owner of Tradify which makes \$10,000 in gross revenue each month. John's receives a monthly salary of \$4,000 from Tradify. At the end of the year, John receives a \$10,000 bonus from Tradify to reflect the profits he made over the last 12 months. In this example, John's income would be \$4833 i.e. ((\$4,000 x 12) + (\$10,0000))/ 12

Income producing duties

A duty of your occupation which generates at least 20 percent of the *income*. The occupation must be the employment or activity in which you were mostly employed in by an employer (or mainly engaged in if you were self-employed) before becoming disabled.

Income support benefit

Monetary benefits which are paid or entitled to be paid to replace a person's loss of *income* or income earning capacity as a result of *injury* or *illness*.

Injury

Bodily *injury* which is caused solely and directly by external, violent and accident means and is independent of any other cause.

Insured member

A member who has cover in force under this policy, other than Interim Accident Cover.

Medical practitioner

A person, accepted by the Insurer, who is registered and practicing as a *medical* practitioner in Australia other than:

- · yourself;
- · your parent, child or sibling;
- · your spouse or partner, as determined by the Insurer's absolute discretion; or
- your business partner, associate or employee.

The Insurer may accept a similarly qualified person who is registered and practicing as a *medical practitioner* in another country, on the basis their credentials are recognised by the Australian Medical Board.

Monthly benefit

The lesser of:

- · the amount of your cover as accepted by the Insurer;
- 75% of the insured member's pre-disability income; or
- \$30,000 per month.

Other disability income

The amount of any *income* (other than benefits under this policy) and the commutation of income paid or payable to you as a result of their *illness or injury*, including any amounts payable:

- i. through workers compensation or similar legislation;
- ii. under statutory or government payments;
- iii. sick leave (paid only);
- iv. in respect of loss of *income* or loss of earning capacity under legislation or as an award or settlement under common law (whether received as capital or income);
- v. under any statutory accident compensation scheme;
- vi. under any disability, *injury* or illness policy (other than lump sum Total and Permanent Disablement).

Any amount which is in the form of a lump sum or is exchanged for a lump sum, has a monthly income equivalent of 1/60th of the lump sum over a period of 60 months.

Partial disability

You are considered *partially disabled* by the Insurer if solely because of *illness* or *injury*, you meet all 3 conditions below:

- i. unable to work in your own occupation at full capacity but are:
 - working in your own occupation in a reduced capacity; or
 - capable of working in your own occupation in a reduced capacity*; or
 - working in another occupation; and
- ii. earning or reasonably capable of earning a current income which is less than your pre- disability income; and
- iii. under the regular care of, and following the advice of, a medical practitioner.

*Where the Insurer considers you to be capable of working in their own occupation in a reduced capacity, we will consider any medical evidence and other factors related to your medical condition. The Insurer will also consider whether such work is reasonably available.

Note that your own occupation must be the employment or activity in which you were mostly employed in by an employer (or mostly engaged in if you are self-employed) before becoming disabled.

Permanent employment

Being employed by an employer under a single and ongoing contract that:

- is of indefinite duration or is for a fixed term of no less than 6 months;
- requires the person to perform identifiable duties;
- · requires the person to work a regular number of hours each week;
- · provides for paid annual leave, sick leave and long service leave; and
- is not employed on a casual basis.

Pre-disability income

The monthly income you earned immediately before the date of disablement.

The Self-Employment/ self-employed

A person who is *self-employed* who directly or indirectly owns part or all of the business or professional practice from which the person carries out identifiable duties and earns *income* through their personal exertion.

Separated/ separation

In the case of:

- marriage, not living as a married couple for a period of 12 months, whether or not an application for divorce has been made; or
- in the case of a de facto relationship, ceasing to be in that de facto relationship for a period of 12 months.

Superannuation contribution monthly benefit

The lesser of:

- i. 10% of the insured member's pre-disability income; and
- ii. the difference between:
 - the monthly benefit; and
 - the amount of the insured member's cover as accepted the insurer.

Terminal Illness/ Terminally III

- a. Two medical practitioners, one of whom specialises in the insured member's illness, jointly or separately certifies in writing that despite reasonable medical treatment, the illness will lead to the insured member's death within 24 months of the date of their certification(s); and
- b. we are satisfied, on medical or other evidence, that despite reasonable medical treatment, the illness will lead to the *insured member's* death within 24 months of the latest date of the certification(s) referred to in paragraph (a).

The *illness* from which the *insured member* suffers must occur, and the date of certification(s) referred to in paragraph (a) must be made, whilst the *insured member* is insured under this policy and must be current at the time the claim is lodged.

Totally disabled/ Total disability

You are considered to be is *totally disabled* by the Insurer if solely because of *illness* or *injury*, you have ceased to be *gainfully employed* and you meet all 3 conditions below:

- i. unable to perform at least one income producing duty of your own occupation;
- ii. under the regular care of, and following the advice of, a medical practitioner; and
- iii. not working, or not capable of working*, in your own occupation in a reduced capacity, and not working in any other occupation whether paid or unpaid.

*If the Insurer determines that you are capable of working in your own occupation, then you will not meet the definition of *total disability*. In determining whether you would meet the definition of *total disability*, the Insurer will consider any medical evidence and other factors related to your medical condition. The Insurer will also consider whether such work is reasonably available.

Note that your own occupation must be the employment or activity in which you were mostly employed in by an employer (or mostly engaged in if you are self-employed) before becoming disabled.

Totally and Permanently Disabled/Total and Permanent Disablement

Part A) Employed or self-employed persons, and under age 65

For an insured member who, at the date of disablement:

- has been gainfully employed within 12 months prior to the date of disablement; and
- is aged less than 65 years;

Total and permanent disablement means the insured member has provided proof to the Insurer's reasonable satisfaction that the insured member, as a result of illness or injury, has become incapacitated to such an extent that it is unlikely the insured member will ever be capable of engaging in gainful employment for which they are reasonably qualified by education, training or experience, and either (i), (ii), or (iii) applies:

- i. the insured member suffered at least 25% whole person impairment (as defined in the latest edition of the American Medical Association publication "Guides to Evaluation of Permanent Impairment", or an equivalent guide approved by us) and is not engaged in any occupation; or
- ii. the insured member suffered the permanent loss of use of:
 - two limbs, or
 - the sight of both eyes, or
 - the loss of use of one limb and the sight of one eye,

where limb is defined as the whole hand or the whole foot; or

iii. the insured member has been absent from employment with their employer through illness or injury for three (3) consecutive months, or such less period we may approve where the extent of the insured member's illness or injury is such that it is apparent the insured member will be absent from employment due to illness or injury for three consecutive months even though the period of three consecutive months has not concluded.

Part B) Unemployed persons, or aged 65 or older

For an insured member who, at the date of disablement:

- · has not been gainfully employed within 12 months prior to the date of disablement; or
- has been on employer approved leave for more than 24 months; or
- is aged 65 years or older;

Total and permanent disablement means the insured member has provided proof to our reasonable satisfaction that the insured member, as a result of illness or injury, has become incapacitated to such an extent that it is unlikely the insured member will ever be capable of engaging in gainful employment for which they are reasonably qualified by education, training or experience, and either (i), (ii), (iii), or (iv) applies:

i. the insured member suffered at least 25% whole person impairment (as defined in the latest edition of the American Medical Association publication "Guides to Evaluation of Permanent Impairment", or an equivalent guide approved by us) and is not engaged in any occupation and is not engaged in any occupation; or

Totally and Permanently **Disabled /Total** and Permanent Disablement (continued)

- ii. the insured member suffered the permanent loss of use of:
 - two limbs, or
 - the sight of both eyes, or
 - the loss of use of one limb and the sight of one eye,

where limb is defined as the whole hand or the whole foot; or

- iii. the insured member, through illness or injury, and having provided proof to our satisfaction, is permanently unable to perform at least two (2) out of the following six (6) basic activities of everyday living:
 - Bathing to shower or bathe;
 - Dressing to dress or undress;
 - Toileting to use the toilet including getting on and off;
 - Feeding to eat and drink;
 - Mobility to get out of a bed or a chair or a wheelchair; or
 - Continence to control bladder and bowel function;

If the insured member can perform the activity by using special equipment, they will be considered able to undertake that activity; or

iv. the insured member, through illness or injury, and having provided proof to our satisfaction, is suffering from the permanent deterioration or loss of intellectual capacity that has required the insured member to be under continuous care and supervision by another adult person for three (3) consecutive months and this care is likely to be ongoing on a permanent basis.

Part C) Engaged in unpaid domestic duties, unemployed and under 65

For an insured member who, at the date of disablement:

- has not been gainfully employed within 12 months prior to the date of disablement; and
- · was engaged in unpaid domestic duties at home; and
- is aged less than 65 years;

Total and permanent disablement means the insured member has provided proof to our reasonable satisfaction that the insured member, as a result of illness or injury, has become incapacitated to such an extent that it is unlikely the insured member will ever be capable of engaging in gainful employment for which they are reasonably qualified by education, training or experience, and either (i) or (ii) applies:

i. the insured member suffered at least 25% whole person impairment (as defined in the latest edition of the American Medical Association publication "Guides to Evaluation of Permanent Impairment", or an equivalent guide approved by us) and is not engaged in any occupation; or

Totally and Permanently Disabled /Total	ii. the insured member is, as a result of <i>illness</i> or <i>injury</i> under the care of a <i>medical</i> practitioner and:
and Permanent	 the insured member is unable to perform their domestic duties; and
Disablement	 the insured member is unable to leave their home unaided; and
(continued)	- from the date of disablement the insured member has not been gainfully employed
	 for a period of six (6) consecutive months; and
	 at the end of the six months from the date of disablement, in our opinion, after consideration of all relevant evidence, the insured member is disabled to such an extent as to render them unlikely to again be able to perform their domestic duties.
Valid election	A written election made by an eligible person that the Fund deems satisfactory in accordance with Sections 68AAA(2), 68AAB(2) and 68AAC(2) of the Superannuation Industry (Supervision) Act 1993 (Cth) for insurance to be provided for that person. An election will only be valid in relation to the type of insurance cover that is covered by that election.
Waiting period	The continuous period of 30, 60 or 90 days (as applicable to you) for which you have to be disabled before an Income Protection monthly benefit is payable, provided that:
	 you are totally disabled for at least 7 out of the first 12 working days of the waiting period; and
	• If you return to work at full capacity during the <i>waiting period</i> , the <i>waiting period</i> starts again unless the return to work happens once and it is for no more than 5 consecutive days. If this happens, the <i>waiting period</i> will not start again but we will add the number of days worked to the <i>waiting period</i> .

Death & TPD Default Cover

- Annual premium per \$1,000 sum insured, White Collar occupation category.
- Occupation rating factor is to be applied to the applicable rate of premium. For example, if your occupation category is Light Manual you need to multiply the rate of premium for Death & TPD set out below by 140% or 1.40
- If your Death and TPD cover amounts differ, your TPD premium rate can be obtained by subtracting the Death only rate from the Death and TPD rate set out below. This will only apply for members aged between 16 – age next birthday 26

Death &
TPD
85%
100%
140%
200%
250%

Age next	Males		Females	
birthday	Death Only	Death & TPD	Death Only	Death & TPD
16	\$0.34	\$0.35	\$0.14	\$0.15
17	\$0.37	\$0.38	\$0.14	\$0.15
18	\$0.44	\$0.45	\$0.17	\$0.18
19	\$0.49	\$0.50	\$0.18	\$0.19
20	\$0.51	\$0.53	\$0.18	\$0.19
21	\$0.52	\$0.54	\$0.17	\$0.19
22	\$0.51	\$0.56	\$0.17	\$0.19
23	\$0.49	\$0.57	\$0.17	\$0.19
24	\$0.48	\$0.55	\$0.16	\$0.18
25	\$0.47	\$0.58	\$0.15	\$0.17
26	\$0.46	\$0.57	\$0.15	\$0.17
27	\$0.44	\$0.56	\$0.14	\$0.19
28	\$0.43	\$0.55	\$0.15	\$0.20
29	\$0.42	\$0.56	\$0.15	\$0.22
30	\$0.42	\$0.56	\$0.16	\$0.23
31	\$0.42	\$0.56	\$0.18	\$0.26
32	\$0.42	\$0.60	\$0.18	\$0.29
33	\$0.42	\$0.61	\$0.20	\$0.32
34	\$0.44	\$0.63	\$0.22	\$0.35
35	\$0.45	\$0.68	\$0.25	\$0.43
36	\$0.46	\$0.71	\$0.27	\$0.47
37	\$0.48	\$0.78	\$0.29	\$0.54
38	\$0.49	\$0.85	\$0.32	\$0.59
39	\$0.54	\$0.93	\$0.35	\$0.67
40	\$0.58	\$1.02	\$0.38	\$0.77

Death & TPD Default Cover

Age next	Males	Males Females		
birthday	Death Only	Death & TPD	Death Only	Death & TPD
41	\$0.63	\$1.14	\$0.43	\$0.88
42	\$0.68	\$1.26	\$0.47	\$0.99
43	\$0.74	\$1.41	\$0.51	\$1.13
44	\$0.81	\$1.57	\$0.56	\$1.24
45	\$0.88	\$1.76	\$0.58	\$1.34
46	\$0.95	\$1.97	\$0.63	\$1.49
47	\$1.04	\$2.22	\$0.66	\$1.65
48	\$1.13	\$2.49	\$0.72	\$1.85
49	\$1.24	\$2.80	\$0.77	\$2.03
50	\$1.28	\$3.10	\$0.78	\$2.14
51	\$1.42	\$3.52	\$0.80	\$2.42
52	\$1.55	\$3.98	\$0.89	\$2.74
53	\$1.70	\$4.47	\$1.00	\$3.10
54	\$1.85	\$5.04	\$1.10	\$3.48
55	\$2.03	\$5.67	\$1.20	\$3.86
56	\$2.20	\$6.30	\$1.30	\$4.25
57	\$2.38	\$7.02	\$1.44	\$4.70
58	\$2.60	\$7.89	\$1.58	\$5.18
59	\$2.82	\$8.86	\$1.71	\$5.71
60	\$3.07	\$10.00	\$1.84	\$6.31
61	\$3.34	\$11.10	\$1.97	\$6.92
62	\$3.66	\$12.27	\$2.10	\$7.65
63	\$3.98	\$13.51	\$2.29	\$8.52
64	\$4.33	\$14.89	\$2.48	\$9.60
65	\$4.70	\$16.37	\$2.71	\$10.86
66	\$5.25	\$20.62	\$3.07	\$12.30
67	\$5.90	\$23.53	\$3.43	\$13.96
68	\$6.69	\$26.83	\$3.88	\$15.81
69	\$7.55	\$30.55	\$4.39	\$17.89
70	\$8.52	\$34.83	\$4.97	\$20.29

Death and Death & TPD - Fixed Cover Rate of Premium (Males)

- Annual premium per \$1,000 sum insured, White Collar occupation category.
- Occupation rating factor is to be applied to the applicable rate of premium. For example, if your occupation category is Light Manual you need to multiply the rate of premium for Death & TPD set out below by 140% or 1.40
- If your Death and TPD cover amounts differ, your TPD premium rate can be obtained by subtracting the Death only rate from the Death and TPD rate set out below.

Occupation Rating				
Occupation	Death	Death &		
category		TPD		
Professional	85%	85%		
White Collar	100%	100%		
Light Manual	130%	140%		
Manual	170%	200%		
Heavy Manual	215%	250%		

Age next	Non-smoker		Smoker	
birthday	Death Only	Death & TPD	Death Only	Death & TPD
16	\$0.30	\$0.31	\$0.57	\$0.59
17	\$0.32	\$0.33	\$0.61	\$0.63
18	\$0.38	\$0.39	\$0.73	\$0.75
19	\$0.43	\$0.44	\$0.82	\$0.84
20	\$0.44	\$0.46	\$0.85	\$0.88
21	\$0.45	\$0.47	\$0.85	\$0.89
22	\$0.44	\$0.48	\$0.85	\$0.92
23	\$0.43	\$0.50	\$0.83	\$0.98
24	\$0.42	\$0.48	\$0.81	\$0.93
25	\$0.41	\$0.50	\$0.77	\$0.96
26	\$0.40	\$0.49	\$0.75	\$0.92
27	\$0.38	\$0.48	\$0.73	\$0.91
28	\$0.37	\$0.47	\$0.70	\$0.88
29	\$0.36	\$0.48	\$0.68	\$0.92
30	\$0.36	\$0.48	\$0.68	\$0.91
31	\$0.36	\$0.48	\$0.68	\$0.91
32	\$0.36	\$0.52	\$0.68	\$1.01
33	\$0.36	\$0.53	\$0.68	\$1.01
34	\$0.38	\$0.55	\$0.72	\$1.05
35	\$0.39	\$0.59	\$0.74	\$1.11
36	\$0.40	\$0.62	\$0.77	\$1.19
37	\$0.42	\$0.68	\$0.80	\$1.29
38	\$0.43	\$0.74	\$0.83	\$1.41
39	\$0.47	\$0.81	\$0.90	\$1.55
40	\$0.50	\$0.88	\$0.94	\$1.67

Death and Death & TPD - Fixed Cover Rate of Premium (Males)

Age next	Non-smoker	Smoker		
birthday	Death Only	Death & TPD	Death Only	Death & TPD
41	\$0.55	\$0.99	\$1.03	\$1.87
42	\$0.59	\$1.10	\$1.10	\$2.10
43	\$0.64	\$1.22	\$1.22	\$2.31
44	\$0.70	\$1.36	\$1.34	\$2.60
45	\$0.76	\$1.52	\$1.45	\$2.89
46	\$0.83	\$1.72	\$1.58	\$3.28
47	\$0.90	\$1.92	\$1.70	\$3.63
48	\$0.98	\$2.16	\$1.86	\$4.10
49	\$1.08	\$2.43	\$2.06	\$4.61
50	\$1.11	\$2.69	\$2.11	\$5.59
51	\$1.23	\$3.05	\$2.34	\$6.32
52	\$1.34	\$3.45	\$2.55	\$7.19
53	\$1.47	\$3.88	\$2.79	\$8.27
54	\$1.60	\$4.37	\$3.09	\$9.02
55	\$1.76	\$4.92	\$3.48	\$9.95
56	\$1.91	\$5.47	\$3.82	\$10.86
57	\$2.07	\$6.10	\$4.15	\$12.21
58	\$2.25	\$6.84	\$4.49	\$13.67
59	\$2.45	\$7.69	\$4.90	\$15.38
60	\$2.66	\$8.68	\$5.31	\$17.45
61	\$2.90	\$9.64	\$5.81	\$19.29
62	\$3.18	\$10.65	\$6.37	\$21.36
63	\$3.46	\$11.73	\$6.91	\$23.50
64	\$3.75	\$12.92	\$7.49	\$25.83
65	\$4.08	\$14.21	\$8.16	\$28.37
66	\$4.56	\$17.90	\$9.12	\$35.80
67	\$5.12	\$20.42	\$10.24	\$40.90
68	\$5.80	\$23.28	\$11.60	\$46.56
69	\$6.55	\$26.51	\$13.08	\$53.13
70	\$7.40	\$30.23	\$14.81	\$60.60

Death and Death & TPD - Fixed Cover Rate of Premium (Females)

- Annual premium per \$1,000 sum insured, White Collar occupation category.
- Occupation rating factor is to be applied to the applicable rate of premium. For example, if your occupation category is Light Manual you need to multiply the rate of premium for Death & TPD set out below by 140% or 1.40
- If your Death and TPD cover amounts differ, your TPD premium rate can be obtained by subtracting the Death only rate from the Death and TPD rate set out below.

Occupation Rating				
Occupation category	Death	Death & TPD		
Professional	85%	85%		
White Collar	100%	100%		
Light Manual	130%	140%		
Manual	170%	200%		
Heavy Manual	215%	250%		

Age next	Non-smoker		Smoker	
birthday	Death Only	Death & TPD	Death Only	Death & TPD
16	\$0.12	\$0.13	\$0.23	\$0.25
17	\$0.12	\$0.13	\$0.23	\$0.25
18	\$0.15	\$0.16	\$0.29	\$0.31
19	\$0.16	\$0.17	\$0.32	\$0.34
20	\$0.16	\$0.17	\$0.31	\$0.34
21	\$0.15	\$0.17	\$0.30	\$0.34
22	\$0.15	\$0.17	\$0.29	\$0.35
23	\$0.15	\$0.16	\$0.30	\$0.32
24	\$0.14	\$0.15	\$0.27	\$0.29
25	\$0.13	\$0.15	\$0.26	\$0.29
26	\$0.13	\$0.15	\$0.25	\$0.30
27	\$0.12	\$0.16	\$0.24	\$0.31
28	\$0.13	\$0.17	\$0.25	\$0.32
29	\$0.13	\$0.19	\$0.26	\$0.37
30	\$0.14	\$0.20	\$0.28	\$0.39
31	\$0.16	\$0.23	\$0.31	\$0.46
32	\$0.16	\$0.25	\$0.29	\$0.47
33	\$0.18	\$0.28	\$0.33	\$0.51
34	\$0.19	\$0.30	\$0.36	\$0.56
35	\$0.21	\$0.37	\$0.39	\$0.70
36	\$0.23	\$0.41	\$0.43	\$0.75
37	\$0.25	\$0.47	\$0.47	\$0.88
38	\$0.28	\$0.52	\$0.52	\$1.00
39	\$0.31	\$0.59	\$0.60	\$1.11
40	\$0.33	\$0.67	\$0.64	\$1.28

Death and Death & TPD - Fixed Cover Rate of Premium (Females)

Age next	Non-smoker		Smoker		
birthday	Death Only	Death & TPD	Death Only	Death & TPD	
41	\$0.37	\$0.76	\$0.69	\$1.46	
42	\$0.41	\$0.86	\$0.78	\$1.64	
43	\$0.44	\$0.98	\$0.85	\$1.87	
44	\$0.48	\$1.07	\$0.92	\$2.06	
45	\$0.50	\$1.16	\$0.94	\$2.21	
46	\$0.55	\$1.29	\$1.03	\$2.42	
47	\$0.57	\$1.43	\$1.08	\$2.72	
48	\$0.62	\$1.60	\$1.18	\$3.05	
49	\$0.67	\$1.77	\$1.28	\$3.36	
50	\$0.68	\$1.86	\$1.29	\$3.54	
51	\$0.70	\$2.11	\$1.32	\$4.02	
52	\$0.77	\$2.37	\$1.47	\$4.50	
53	\$0.87	\$2.69	\$1.65	\$5.12	
54	\$0.95	\$3.02	\$1.80	\$5.73	
55	\$1.04	\$3.35	\$1.98	\$6.35	
56	\$1.13	\$3.69	\$2.21	\$6.96	
57	\$1.25	\$4.08	\$2.51	\$7.71	
58	\$1.37	\$4.49	\$2.74	\$8.48	
59	\$1.48	\$4.95	\$2.94	\$9.36	
60	\$1.59	\$5.47	\$3.18	\$10.36	
61	\$1.71	\$6.01	\$3.42	\$11.41	
62	\$1.83	\$6.65	\$3.67	\$12.63	
63	\$1.98	\$7.39	\$3.96	\$14.05	
64	\$2.15	\$8.33	\$4.30	\$15.83	
65	\$2.35	\$9.42	\$4.70	\$17.94	
66	\$2.66	\$10.67	\$5.33	\$20.29	
67	\$2.98	\$12.12	\$5.97	\$23.04	
68	\$3.37	\$13.73	\$6.72	\$26.06	
69	\$3.81	\$15.53	\$7.63	\$29.48	
70	\$4.31	\$17.60	\$8.61	\$33.38	

Income Protection - Rates of Premium Male only Non-Smoker

- Annual premium per \$1,000 annual sum insured, White Collar occupation category.
- Occupation rating factor is to be applied to the applicable rate of premium. For example, if your occupation category is Light Manual you need to multiply the rate of premium by 150% or 1.50

Occupation Rating	
Occupation category	Factor
Professional	80%
White Collar	100%
Light Manual	150%
Manual	220%
Heavy Manual	350%

	Male No	Male Non-Smoker										
Age Next Birthday	2 Year Be	2 Year Benefit Period			5 Year Benefit Period			To age 65 years Benefit Period				
	30 days	60 days	90 days	30 days	60 days	90 days	30 days	60 days	90 days			
16	\$3.34	\$1.80	\$1.13	\$4.54	\$2.23	\$1.44	\$6.46	\$3.99	\$2.88			
17	\$3.34	\$1.80	\$1.13	\$4.54	\$2.23	\$1.44	\$6.46	\$3.99	\$2.88			
18	\$3.34	\$1.80	\$1.13	\$4.54	\$2.23	\$1.44	\$6.46	\$3.99	\$2.88			
19	\$3.34	\$1.80	\$1.13	\$4.54	\$2.23	\$1.44	\$6.46	\$3.99	\$2.88			
20	\$3.34	\$1.80	\$1.13	\$4.54	\$2.23	\$1.44	\$6.46	\$3.99	\$2.88			
21	\$3.45	\$1.94	\$1.27	\$4.52	\$2.31	\$1.55	\$6.24	\$3.95	\$2.91			
22	\$3.37	\$1.83	\$1.19	\$4.43	\$2.21	\$1.48	\$6.22	\$3.85	\$2.78			
23	\$3.27	\$1.77	\$1.11	\$4.34	\$2.14	\$1.38	\$6.24	\$3.79	\$2.70			
24	\$3.20	\$1.68	\$1.06	\$4.28	\$2.07	\$1.32	\$6.27	\$3.71	\$2.59			
25	\$3.15	\$1.63	\$0.98	\$4.24	\$2.01	\$1.25	\$6.30	\$3.67	\$2.51			
26	\$3.10	\$1.58	\$0.94	\$4.20	\$1.96	\$1.20	\$6.38	\$3.65	\$2.47			
27	\$3.11	\$1.56	\$0.92	\$4.24	\$1.96	\$1.18	\$6.55	\$3.69	\$2.46			
28	\$3.13	\$1.55	\$0.91	\$4.31	\$1.96	\$1.17	\$6.77	\$3.78	\$2.48			
29	\$3.19	\$1.56	\$0.90	\$4.42	\$2.00	\$1.17	\$7.04	\$3.87	\$2.51			
30	\$3.26	\$1.59	\$0.91	\$4.56	\$2.04	\$1.18	\$7.37	\$4.00	\$2.57			
31	\$3.38	\$1.63	\$0.92	\$4.75	\$2.10	\$1.20	\$7.74	\$4.16	\$2.65			
32	\$3.50	\$1.68	\$0.93	\$4.95	\$2.18	\$1.23	\$8.15	\$4.37	\$2.75			
33	\$3.65	\$1.75	\$0.96	\$5.21	\$2.28	\$1.28	\$8.62	\$4.59	\$2.89			
34	\$3.83	\$1.82	\$1.00	\$5.49	\$2.41	\$1.35	\$9.14	\$4.84	\$3.03			
35	\$4.01	\$1.93	\$1.06	\$5.81	\$2.54	\$1.41	\$9.70	\$5.15	\$3.20			
36	\$4.24	\$2.02	\$1.11	\$6.15	\$2.70	\$1.51	\$10.32	\$5.46	\$3.41			
37	\$4.47	\$2.14	\$1.18	\$6.54	\$2.87	\$1.62	\$10.97	\$5.83	\$3.65			
38	\$4.74	\$2.28	\$1.26	\$6.97	\$3.06	\$1.74	\$11.69	\$6.24	\$3.92			
39	\$5.02	\$2.43	\$1.36	\$7.41	\$3.27	\$1.87	\$12.43	\$6.67	\$4.23			
40	\$5.33	\$2.59	\$1.48	\$7.92	\$3.54	\$2.04	\$13.22	\$7.16	\$4.57			

Income Protection - Rates of Premium Male only Non-Smoker

	Male No	n-Smoker								
Age Next Birthday	2 Year Be	2 Year Benefit Period			5 Year Benefit Period			To age 65 years Benefit Period		
	30 days	60 days	90 days	30 days	60 days	90 days	30 days	60 days	90 days	
41	\$5.65	\$2.77	\$1.59	\$8.46	\$3.82	\$2.24	\$14.07	\$7.69	\$4.96	
42	\$6.01	\$3.00	\$1.74	\$9.05	\$4.13	\$2.46	\$14.97	\$8.29	\$5.42	
43	\$6.40	\$3.23	\$1.90	\$9.69	\$4.48	\$2.71	\$15.90	\$8.91	\$5.92	
44	\$6.83	\$3.50	\$2.10	\$10.39	\$4.89	\$3.00	\$16.89	\$9.64	\$6.48	
45	\$7.28	\$3.80	\$2.32	\$11.15	\$5.33	\$3.33	\$17.91	\$10.40	\$7.10	
46	\$7.78	\$4.12	\$2.58	\$11.98	\$5.83	\$3.71	\$18.99	\$11.23	\$7.80	
47	\$8.32	\$4.49	\$2.87	\$12.87	\$6.39	\$4.15	\$20.12	\$12.13	\$8.59	
48	\$8.89	\$4.91	\$3.19	\$13.87	\$7.01	\$4.66	\$21.27	\$13.11	\$9.44	
49	\$9.53	\$5.37	\$3.57	\$14.93	\$7.70	\$5.22	\$22.48	\$14.13	\$10.37	
50	\$10.23	\$5.88	\$4.00	\$16.10	\$8.51	\$5.87	\$23.71	\$15.26	\$11.36	
51	\$11.00	\$6.46	\$4.48	\$17.39	\$9.38	\$6.61	\$24.97	\$16.43	\$12.44	
52	\$11.82	\$7.09	\$5.02	\$18.80	\$10.38	\$7.46	\$26.26	\$17.67	\$13.60	
53	\$12.72	\$7.82	\$5.62	\$20.35	\$11.48	\$8.39	\$27.56	\$18.96	\$14.80	
54	\$13.74	\$8.61	\$6.30	\$22.04	\$12.71	\$9.45	\$28.86	\$20.29	\$16.07	
55	\$14.81	\$9.50	\$7.06	\$23.92	\$14.09	\$10.64	\$30.16	\$21.62	\$17.37	
56	\$16.02	\$10.47	\$7.92	\$25.99	\$15.62	\$11.97	\$31.42	\$22.97	\$18.67	
57	\$17.35	\$11.57	\$8.87	\$28.28	\$17.34	\$13.46	\$32.55	\$24.22	\$19.90	
58	\$18.82	\$12.78	\$9.93	\$30.81	\$19.25	\$15.13	\$33.45	\$25.29	\$20.96	
59	\$20.44	\$14.11	\$11.10	\$33.61	\$21.35	\$16.97	\$33.98	\$26.05	\$21.76	
60	\$22.23	\$15.61	\$12.40	\$36.72	\$23.65	\$18.97	\$33.99	\$26.34	\$22.15	
61	\$24.22	\$17.25	\$13.82	\$37.69	\$24.26	\$19.44	\$33.25	\$25.98	\$21.91	
62	\$26.45	\$19.08	\$15.41	\$35.66	\$22.98	\$18.44	\$31.49	\$24.62	\$20.80	
63	\$28.92	\$21.00	\$17.03	\$31.77	\$20.33	\$16.23	\$28.03	\$21.75	\$18.30	
64	\$25.40	\$17.52	\$13.76	\$24.33	\$15.05	\$11.77	\$21.47	\$16.09	\$13.28	
65	\$11.19	\$6.52	\$4.47	\$10.64	\$5.54	\$3.79	\$9.38	\$5.86	\$4.27	

Income Protection - Rates of Premium Male only Smoker

- Annual premium per \$1,000 annual sum insured, White Collar occupation category.
- Occupation rating factor is to be applied to the applicable rate of premium. For example, if your occupation category is Light Manual you need to multiply the rate of premium by 150% or 1.50

Occupation Rating	
Occupation category	Factor
Professional	80%
White Collar	100%
Light Manual	150%
Manual	220%
Heavy Manual	350%

	Male Sm	oker								
Age Next Birthday	2 Year Be	enefit Perio	d	5 Year Be	5 Year Benefit Period			To age 65 years Benefit Period		
	30 days	60 days	90 days	30 days	60 days	90 days	30 days	60 days	90 days	
16	\$4.18	\$2.26	\$1.41	\$5.66	\$2.78	\$1.80	\$8.08	\$4.98	\$3.58	
17	\$4.18	\$2.26	\$1.41	\$5.66	\$2.78	\$1.80	\$8.08	\$4.98	\$3.58	
18	\$4.18	\$2.26	\$1.41	\$5.66	\$2.78	\$1.80	\$8.08	\$4.98	\$3.58	
19	\$4.18	\$2.26	\$1.41	\$5.66	\$2.78	\$1.80	\$8.08	\$4.98	\$3.58	
20	\$4.18	\$2.26	\$1.41	\$5.66	\$2.78	\$1.80	\$8.08	\$4.98	\$3.58	
21	\$4.32	\$2.42	\$1.59	\$5.64	\$2.89	\$1.95	\$7.78	\$4.94	\$3.65	
22	\$4.20	\$2.30	\$1.50	\$5.52	\$2.77	\$1.82	\$7.78	\$4.82	\$3.49	
23	\$4.10	\$2.20	\$1.39	\$5.44	\$2.69	\$1.73	\$7.78	\$4.73	\$3.37	
24	\$4.01	\$2.11	\$1.32	\$5.36	\$2.58	\$1.64	\$7.82	\$4.65	\$3.25	
25	\$3.94	\$2.04	\$1.25	\$5.30	\$2.50	\$1.56	\$7.89	\$4.59	\$3.16	
26	\$3.87	\$1.97	\$1.19	\$5.24	\$2.45	\$1.50	\$7.96	\$4.56	\$3.09	
27	\$3.87	\$1.96	\$1.15	\$5.30	\$2.44	\$1.48	\$8.17	\$4.61	\$3.09	
28	\$3.92	\$1.95	\$1.12	\$5.40	\$2.46	\$1.46	\$8.45	\$4.72	\$3.10	
29	\$3.99	\$1.96	\$1.12	\$5.52	\$2.48	\$1.46	\$8.80	\$4.84	\$3.15	
30	\$4.09	\$2.00	\$1.12	\$5.71	\$2.55	\$1.48	\$9.20	\$5.01	\$3.22	
31	\$4.23	\$2.04	\$1.13	\$5.93	\$2.63	\$1.51	\$9.67	\$5.21	\$3.32	
32	\$4.38	\$2.10	\$1.17	\$6.20	\$2.73	\$1.55	\$10.20	\$5.46	\$3.45	
33	\$4.56	\$2.19	\$1.21	\$6.52	\$2.86	\$1.62	\$10.78	\$5.74	\$3.61	
34	\$4.78	\$2.28	\$1.25	\$6.86	\$3.00	\$1.68	\$11.43	\$6.06	\$3.80	
35	\$5.03	\$2.41	\$1.32	\$7.25	\$3.17	\$1.78	\$12.13	\$6.42	\$4.01	
36	\$5.29	\$2.51	\$1.38	\$7.69	\$3.36	\$1.88	\$12.89	\$6.83	\$4.27	
37	\$5.60	\$2.69	\$1.49	\$8.17	\$3.57	\$2.02	\$13.72	\$7.28	\$4.56	
38	\$5.91	\$2.85	\$1.58	\$8.70	\$3.83	\$2.17	\$14.59	\$7.78	\$4.90	
39	\$6.27	\$3.03	\$1.68	\$9.28	\$4.10	\$2.34	\$15.55	\$8.33	\$5.27	
40	\$6.64	\$3.24	\$1.83	\$9.91	\$4.42	\$2.56	\$16.53	\$8.93	\$5.71	

Income Protection - Rates of Premium Male only Smoker

	Male Sm	oker								
Age Next Birthday	2 Year Be	2 Year Benefit Period			5 Year Benefit Period			To age 65 years Benefit Period		
	30 days	60 days	90 days	30 days	60 days	90 days	30 days	60 days	90 days	
41	\$7.06	\$3.47	\$2.00	\$10.58	\$4.77	\$2.78	\$17.60	\$9.61	\$6.22	
42	\$7.51	\$3.74	\$2.18	\$11.32	\$5.17	\$3.08	\$18.71	\$10.36	\$6.77	
43	\$8.00	\$4.04	\$2.40	\$12.13	\$5.61	\$3.39	\$19.89	\$11.16	\$7.40	
44	\$8.53	\$4.37	\$2.63	\$12.99	\$6.11	\$3.74	\$21.11	\$12.04	\$8.10	
45	\$9.11	\$4.74	\$2.91	\$13.94	\$6.66	\$4.15	\$22.39	\$12.99	\$8.88	
46	\$9.73	\$5.16	\$3.23	\$14.98	\$7.28	\$4.65	\$23.74	\$14.04	\$9.76	
47	\$10.40	\$5.62	\$3.58	\$16.09	\$7.97	\$5.19	\$25.13	\$15.16	\$10.73	
48	\$11.12	\$6.13	\$4.00	\$17.32	\$8.76	\$5.83	\$26.59	\$16.37	\$11.79	
49	\$11.92	\$6.71	\$4.47	\$18.66	\$9.65	\$6.54	\$28.10	\$17.68	\$12.96	
50	\$12.81	\$7.35	\$5.00	\$20.13	\$10.64	\$7.34	\$29.64	\$19.07	\$14.21	
51	\$13.75	\$8.08	\$5.60	\$21.73	\$11.74	\$8.28	\$31.22	\$20.54	\$15.57	
52	\$14.78	\$8.87	\$6.27	\$23.50	\$12.97	\$9.31	\$32.82	\$22.08	\$16.99	
53	\$15.90	\$9.76	\$7.02	\$25.42	\$14.35	\$10.49	\$34.45	\$23.69	\$18.52	
54	\$17.16	\$10.75	\$7.89	\$27.56	\$15.89	\$11.80	\$36.08	\$25.36	\$20.09	
55	\$18.53	\$11.87	\$8.84	\$29.91	\$17.62	\$13.30	\$37.71	\$27.04	\$21.71	
56	\$20.03	\$13.10	\$9.91	\$32.49	\$19.54	\$14.97	\$39.28	\$28.72	\$23.34	
57	\$21.69	\$14.47	\$11.08	\$35.35	\$21.68	\$16.82	\$40.69	\$30.29	\$24.88	
58	\$23.52	\$15.96	\$12.41	\$38.52	\$24.05	\$18.90	\$41.79	\$31.63	\$26.21	
59	\$25.55	\$17.65	\$13.87	\$42.02	\$26.68	\$21.22	\$42.47	\$32.56	\$27.20	
60	\$27.80	\$19.51	\$15.48	\$45.91	\$29.58	\$23.72	\$42.49	\$32.93	\$27.68	
61	\$30.29	\$21.57	\$17.27	\$47.12	\$30.32	\$24.30	\$41.58	\$32.46	\$27.40	
62	\$33.05	\$23.85	\$19.26	\$44.60	\$28.74	\$23.06	\$39.35	\$30.77	\$25.99	
63	\$36.12	\$26.25	\$21.29	\$39.72	\$25.40	\$20.30	\$35.05	\$27.19	\$22.87	
64	\$31.75	\$21.91	\$17.19	\$30.42	\$18.83	\$14.72	\$26.82	\$20.12	\$16.58	
65	\$13.98	\$8.14	\$5.60	\$13.29	\$6.93	\$4.74	\$11.73	\$7.33	\$5.34	

Income Protection - Rates of Premium Female only Non-Smoker

- Annual premium per \$1,000 annual sum insured, White Collar occupation category.
- Occupation rating factor is to be applied to the applicable rate of premium. For example, if your occupation category is Light Manual you need to multiply the rate of premium by 150% or 1.50

Occupation Rating	
Occupation category	Factor
Professional	80%
White Collar	100%
Light Manual	150%
Manual	220%
Heavy Manual	350%

	Female N	Female Non-Smoker										
Age Next Birthday	2 Year Be	2 Year Benefit Period			5 Year Benefit Period			To age 65 years Benefit Period				
	30 days	60 days	90 days	30 days	60 days	90 days	30 days	60 days	90 days			
16	\$3.79	\$2.00	\$1.25	\$5.21	\$2.54	\$1.63	\$9.15	\$5.34	\$3.66			
17	\$3.79	\$2.00	\$1.25	\$5.21	\$2.54	\$1.63	\$9.15	\$5.34	\$3.66			
18	\$3.79	\$2.00	\$1.25	\$5.21	\$2.54	\$1.63	\$9.15	\$5.34	\$3.66			
19	\$3.79	\$2.00	\$1.25	\$5.21	\$2.54	\$1.63	\$9.15	\$5.34	\$3.66			
20	\$3.79	\$2.00	\$1.25	\$5.21	\$2.54	\$1.63	\$9.15	\$5.34	\$3.66			
21	\$3.80	\$2.00	\$1.23	\$5.06	\$2.46	\$1.55	\$8.82	\$5.11	\$3.50			
22	\$3.83	\$2.02	\$1.25	\$5.16	\$2.49	\$1.59	\$9.12	\$5.29	\$3.61			
23	\$3.87	\$2.03	\$1.26	\$5.23	\$2.54	\$1.60	\$9.44	\$5.46	\$3.72			
24	\$3.92	\$2.05	\$1.27	\$5.33	\$2.58	\$1.64	\$9.74	\$5.63	\$3.84			
25	\$3.95	\$2.08	\$1.28	\$5.42	\$2.62	\$1.66	\$10.05	\$5.82	\$3.95			
26	\$3.99	\$2.09	\$1.29	\$5.50	\$2.65	\$1.68	\$10.37	\$5.98	\$4.08			
27	\$4.09	\$2.18	\$1.37	\$5.68	\$2.78	\$1.80	\$10.82	\$6.36	\$4.38			
28	\$4.23	\$2.26	\$1.42	\$5.91	\$2.91	\$1.88	\$11.36	\$6.71	\$4.66			
29	\$4.38	\$2.33	\$1.49	\$6.17	\$3.04	\$1.97	\$12.00	\$7.06	\$4.90			
30	\$4.59	\$2.44	\$1.53	\$6.50	\$3.18	\$2.04	\$12.73	\$7.43	\$5.11			
31	\$4.82	\$2.54	\$1.56	\$6.87	\$3.33	\$2.11	\$13.55	\$7.82	\$5.33			
32	\$5.07	\$2.64	\$1.62	\$7.29	\$3.50	\$2.19	\$14.44	\$8.22	\$5.52			
33	\$5.37	\$2.76	\$1.67	\$7.77	\$3.68	\$2.29	\$15.41	\$8.68	\$5.76			
34	\$5.70	\$2.91	\$1.74	\$8.29	\$3.88	\$2.40	\$16.47	\$9.16	\$6.03			
35	\$6.06	\$3.08	\$1.82	\$8.86	\$4.12	\$2.51	\$17.58	\$9.70	\$6.33			
36	\$6.42	\$3.24	\$1.93	\$9.46	\$4.39	\$2.67	\$18.76	\$10.32	\$6.70			
37	\$6.84	\$3.45	\$2.04	\$10.12	\$4.70	\$2.86	\$19.99	\$10.97	\$7.12			
38	\$7.27	\$3.68	\$2.18	\$10.83	\$5.04	\$3.08	\$21.29	\$11.73	\$7.63			
39	\$7.74	\$3.94	\$2.34	\$11.58	\$5.44	\$3.33	\$22.64	\$12.53	\$8.20			
40	\$8.22	\$4.23	\$2.56	\$12.38	\$5.86	\$3.64	\$24.02	\$13.42	\$8.86			

Income Protection - Rates of Premium Female only Non-Smoker

	Female N	Non-Smoke	er							
Age Next Birthday	2 Year Be	2 Year Benefit Period			5 Year Benefit Period			To age 65 years Benefit Period		
	30 days	60 days	90 days	30 days	60 days	90 days	30 days	60 days	90 days	
41	\$8.73	\$4.55	\$2.78	\$13.22	\$6.33	\$3.99	\$25.43	\$14.39	\$9.61	
42	\$9.28	\$4.90	\$3.06	\$14.11	\$6.87	\$4.39	\$26.89	\$15.44	\$10.46	
43	\$9.83	\$5.29	\$3.36	\$15.08	\$7.47	\$4.84	\$28.35	\$16.56	\$11.41	
44	\$10.43	\$5.71	\$3.69	\$16.08	\$8.11	\$5.37	\$29.82	\$17.75	\$12.43	
45	\$11.07	\$6.17	\$4.08	\$17.15	\$8.83	\$5.96	\$31.30	\$19.01	\$13.55	
46	\$11.74	\$6.69	\$4.50	\$18.26	\$9.60	\$6.60	\$32.77	\$20.33	\$14.72	
47	\$12.43	\$7.23	\$4.96	\$19.45	\$10.44	\$7.33	\$34.22	\$21.69	\$15.96	
48	\$13.16	\$7.82	\$5.47	\$20.71	\$11.36	\$8.11	\$35.63	\$23.07	\$17.25	
49	\$13.94	\$8.45	\$6.02	\$22.04	\$12.37	\$8.99	\$37.01	\$24.45	\$18.57	
50	\$14.75	\$9.14	\$6.61	\$23.47	\$13.42	\$9.92	\$38.34	\$25.83	\$19.90	
51	\$15.63	\$9.86	\$7.25	\$24.98	\$14.57	\$10.91	\$39.60	\$27.18	\$21.21	
52	\$16.55	\$10.64	\$7.93	\$26.60	\$15.80	\$11.99	\$40.78	\$28.46	\$22.45	
53	\$17.54	\$11.47	\$8.65	\$28.33	\$17.12	\$13.14	\$41.84	\$29.66	\$23.64	
54	\$18.61	\$12.33	\$9.42	\$30.19	\$18.52	\$14.36	\$42.79	\$30.74	\$24.71	
55	\$19.73	\$13.27	\$10.22	\$32.21	\$19.99	\$15.66	\$43.59	\$31.67	\$25.63	
56	\$20.96	\$14.23	\$11.05	\$34.37	\$21.57	\$17.01	\$44.22	\$32.39	\$26.34	
57	\$22.27	\$15.26	\$11.92	\$36.70	\$23.24	\$18.42	\$44.56	\$32.82	\$26.78	
58	\$23.71	\$16.35	\$12.83	\$39.22	\$24.99	\$19.91	\$44.50	\$32.86	\$26.87	
59	\$25.24	\$17.48	\$13.76	\$41.97	\$26.86	\$21.43	\$43.93	\$32.40	\$26.47	
60	\$26.93	\$18.67	\$14.71	\$45.01	\$28.74	\$22.93	\$42.72	\$31.33	\$25.53	
61	\$28.78	\$19.92	\$15.67	\$45.11	\$28.30	\$22.32	\$40.68	\$29.53	\$23.91	
62	\$30.79	\$21.25	\$16.66	\$41.61	\$25.68	\$20.03	\$37.51	\$26.79	\$21.46	
63	\$33.04	\$22.51	\$17.52	\$36.24	\$21.81	\$16.70	\$32.67	\$22.72	\$17.89	
64	\$28.70	\$18.35	\$13.64	\$27.48	\$15.77	\$11.67	\$24.77	\$16.41	\$12.51	
65	\$12.69	\$6.83	\$4.34	\$12.05	\$5.82	\$3.67	\$10.87	\$6.02	\$3.94	

Income Protection - Rates of Premium Female only Smoker

- Annual premium per \$1,000 annual sum insured, White Collar occupation category.
- Occupation rating factor is to be applied to the applicable rate of premium. For example, if your occupation category is Light Manual you need to multiply the rate of premium by 150% or 1.50

Occupation Rating	
Occupation category	Factor
Professional	80%
White Collar	100%
Light Manual	150%
Manual	220%
Heavy Manual	350%

	Female S	moker								
Age Next Birthday	2 Year Be	enefit Perio	od	5 Year Be	5 Year Benefit Period			To age 65 years Benefit Period		
	30 days	60 days	90 days	30 days	60 days	90 days	30 days	60 days	90 days	
16	\$4.73	\$2.49	\$1.55	\$6.52	\$3.17	\$2.03	\$11.45	\$6.67	\$4.57	
17	\$4.73	\$2.49	\$1.55	\$6.52	\$3.17	\$2.03	\$11.45	\$6.67	\$4.57	
18	\$4.73	\$2.49	\$1.55	\$6.52	\$3.17	\$2.03	\$11.45	\$6.67	\$4.57	
19	\$4.73	\$2.49	\$1.55	\$6.52	\$3.17	\$2.03	\$11.45	\$6.67	\$4.57	
20	\$4.73	\$2.49	\$1.55	\$6.52	\$3.17	\$2.03	\$11.45	\$6.67	\$4.57	
21	\$4.75	\$2.49	\$1.55	\$6.33	\$3.08	\$1.95	\$11.02	\$6.39	\$4.37	
22	\$4.79	\$2.51	\$1.56	\$6.44	\$3.12	\$1.99	\$11.41	\$6.60	\$4.52	
23	\$4.84	\$2.55	\$1.58	\$6.55	\$3.17	\$2.01	\$11.78	\$6.83	\$4.66	
24	\$4.90	\$2.57	\$1.59	\$6.66	\$3.22	\$2.04	\$12.18	\$7.05	\$4.80	
25	\$4.94	\$2.59	\$1.60	\$6.78	\$3.26	\$2.07	\$12.55	\$7.25	\$4.94	
26	\$5.00	\$2.62	\$1.62	\$6.88	\$3.33	\$2.10	\$12.95	\$7.48	\$5.08	
27	\$5.11	\$2.72	\$1.72	\$7.09	\$3.49	\$2.24	\$13.52	\$7.93	\$5.48	
28	\$5.27	\$2.82	\$1.79	\$7.38	\$3.64	\$2.35	\$14.21	\$8.38	\$5.83	
29	\$5.48	\$2.92	\$1.85	\$7.71	\$3.81	\$2.46	\$15.01	\$8.84	\$6.12	
30	\$5.72	\$3.04	\$1.90	\$8.12	\$3.98	\$2.56	\$15.92	\$9.29	\$6.39	
31	\$6.02	\$3.17	\$1.96	\$8.60	\$4.15	\$2.64	\$16.94	\$9.78	\$6.66	
32	\$6.36	\$3.31	\$2.02	\$9.12	\$4.37	\$2.74	\$18.05	\$10.27	\$6.92	
33	\$6.72	\$3.45	\$2.09	\$9.72	\$4.60	\$2.86	\$19.26	\$10.84	\$7.21	
34	\$7.12	\$3.64	\$2.18	\$10.37	\$4.86	\$2.99	\$20.57	\$11.46	\$7.53	
35	\$7.55	\$3.83	\$2.28	\$11.06	\$5.17	\$3.15	\$21.98	\$12.14	\$7.92	
36	\$8.05	\$4.07	\$2.41	\$11.83	\$5.49	\$3.34	\$23.44	\$12.88	\$8.37	
37	\$8.55	\$4.32	\$2.55	\$12.66	\$5.87	\$3.56	\$24.99	\$13.72	\$8.89	
38	\$9.09	\$4.60	\$2.73	\$13.53	\$6.30	\$3.84	\$26.61	\$14.65	\$9.52	
39	\$9.67	\$4.92	\$2.93	\$14.48	\$6.78	\$4.15	\$28.30	\$15.66	\$10.24	
40	\$10.26	\$5.29	\$3.19	\$15.46	\$7.32	\$4.54	\$30.03	\$16.78	\$11.07	

Income Protection - Rates of Premium Female only Smoker

	Female S	Smoker								
Age Next Birthday	2 Year Be	2 Year Benefit Period			5 Year Benefit Period			To age 65 years Benefit Period		
	30 days	60 days	90 days	30 days	60 days	90 days	30 days	60 days	90 days	
41	\$10.91	\$5.68	\$3.49	\$16.53	\$7.93	\$4.98	\$31.80	\$17.99	\$12.02	
42	\$11.59	\$6.12	\$3.82	\$17.64	\$8.59	\$5.48	\$33.61	\$19.29	\$13.09	
43	\$12.29	\$6.60	\$4.20	\$18.84	\$9.32	\$6.07	\$35.43	\$20.70	\$14.25	
44	\$13.05	\$7.15	\$4.62	\$20.09	\$10.14	\$6.72	\$37.29	\$22.20	\$15.55	
45	\$13.83	\$7.71	\$5.10	\$21.43	\$11.03	\$7.46	\$39.12	\$23.77	\$16.93	
46	\$14.66	\$8.36	\$5.63	\$22.82	\$12.00	\$8.25	\$40.96	\$25.41	\$18.40	
47	\$15.55	\$9.04	\$6.20	\$24.31	\$13.06	\$9.16	\$42.77	\$27.10	\$19.95	
48	\$16.47	\$9.78	\$6.84	\$25.89	\$14.21	\$10.14	\$44.54	\$28.82	\$21.57	
49	\$17.43	\$10.57	\$7.52	\$27.57	\$15.44	\$11.22	\$46.26	\$30.57	\$23.23	
50	\$18.45	\$11.42	\$8.28	\$29.35	\$16.78	\$12.39	\$47.93	\$32.29	\$24.88	
51	\$19.54	\$12.33	\$9.06	\$31.24	\$18.21	\$13.64	\$49.49	\$33.97	\$26.50	
52	\$20.70	\$13.30	\$9.92	\$33.25	\$19.75	\$14.99	\$50.96	\$35.57	\$28.08	
53	\$21.94	\$14.33	\$10.82	\$35.42	\$21.39	\$16.43	\$52.30	\$37.07	\$29.54	
54	\$23.26	\$15.42	\$11.77	\$37.75	\$23.13	\$17.95	\$53.49	\$38.42	\$30.88	
55	\$24.68	\$16.57	\$12.78	\$40.25	\$24.99	\$19.57	\$54.50	\$39.59	\$32.01	
56	\$26.20	\$17.79	\$13.81	\$42.95	\$26.96	\$21.27	\$55.28	\$40.49	\$32.93	
57	\$27.84	\$19.08	\$14.90	\$45.86	\$29.05	\$23.05	\$55.70	\$41.02	\$33.48	
58	\$29.63	\$20.43	\$16.03	\$49.03	\$31.24	\$24.88	\$55.63	\$41.06	\$33.56	
59	\$31.55	\$21.85	\$17.19	\$52.48	\$33.55	\$26.78	\$54.91	\$40.51	\$33.07	
60	\$33.66	\$23.35	\$18.38	\$56.25	\$35.94	\$28.65	\$53.40	\$39.18	\$31.91	
61	\$35.97	\$24.90	\$19.58	\$56.40	\$35.37	\$27.88	\$50.83	\$36.92	\$29.88	
62	\$38.51	\$26.55	\$20.82	\$52.01	\$32.11	\$25.04	\$46.89	\$33.49	\$26.81	
63	\$41.28	\$28.14	\$21.90	\$45.31	\$27.24	\$20.87	\$40.84	\$28.41	\$22.37	
64	\$35.88	\$22.94	\$17.06	\$34.36	\$19.71	\$14.58	\$30.97	\$20.52	\$15.62	
65	\$15.86	\$8.53	\$5.42	\$15.05	\$7.27	\$4.60	\$13.58	\$7.52	\$4.92	

Calculating premiums for Default Cover

Example:

Jenny is 30 years old (her age at her next birthday will be 31). She joins Australian Ethical Super and immediately rolls over her account balance of \$6,000 from her previous super account. She also completes the occupation category questionnaire and finds out that she is Light Manual.

Jenny wants to know the level of Default Cover that applies to her and how much it will cost.

To find out the amount of Default Cover that applies to her age, Jenny looks up the Default Cover scale on page 11. Jenny notes that for her age (her a ge next birthday is 31) she will receive \$214,000 in Death and TPD Cover.

She then looks up the Death and TPD Premium Rate for Female and Age Next Birthday 31, and the occupation loading for Light Manual (Death and TPD) that applies to her on page 51.

Jenny notes down the following:

Amount of Death and TPD Cover: \$214,000

Death and TPD Premium Rate based on Jenny's age and sex at birth: \$0.26

Occupation Loading: 140% for Light Manual -Death & TPD

To calculate cover, Jenny writes down the amount of cover, premium rate and occupation loading in the below tables:

Calculating yearly cost of Death and TPD Cover

\$ 214,000 / 1000	X \$0.26	X 140 %	= \$77.90
Amount of Death and TPD Cover	Premium rate for Death and TPD Cover	Occupation loading (Light Manual)	Cost of Death and TPD cover

Now you try it:

Amount of Death and TPD Cover:

What is the Death and TPD Premium Rate based on your age next birthday and sex at birth:

What is the Occupation Loading that applies to you:

Calculating yearly cost of Death and TPD Cover

\$ /1000	x \$	X %	= \$
Amount of Death	Premium rate for	Occupation loading	Cost of Death and
and TPD Cover	Death and TPD Cover		TPD Cover

Calculating premiums for Fixed Cover

Example:

John is 40 years old (his age at his next birthday will be 41). John is in the Manual occupation category and is a non-smoker. John wants to apply for \$500,000 in fixed Death Cover only and doesn't want any TPD Cover.

John wants to know how much \$500,000 in Death only cover will cost him per year.

John looks up the Death Premium Rate for Male and Age Next Birthday 41, and the occupation loading for Manual (Death only) that applies to him on page 53.

John notes down the following:

Amount of Death Cover: \$500,000

Death Premium Rate based on John's age and sex at birth: \$0.55

Occupation Loading: 170% for Manual

(Death only)

Calculating yearly cost of Death Cover

\$500,000 / 1000	X \$0.55	X 170 %	= \$467.50
Amount of Death Cover	Premium rate for Death Cover	Occupation loading	Cost of Death Cover

Now you try it:

Amount of Death Cover:

What is the Death Premium Rate based on your age next birthday, sex at birth and smoking status: What is the Occupation Loading that applies to you:

Calculating yearly cost of Death Cover

\$	/ 1000	X \$	Χ	%	= \$
Amoun	t of Death Cover	Premium rate for Death Cover	Occup	ation loading	Cost of Death Cover

Tips on how to apply Occupation Loadings for Death and TPD insurance

You will notice that there are two occupation loadings for Death and TPD insurance:

- · Death only
- · Death and TPD

The Death only occupation loading applies to any Death Cover that is higher than your TPD Cover. If you don't have TPD Cover, then the Death only occupation loading will apply to your entire Death Cover.

The Death and TPD occupation loading applies to both your Death and TPD Cover. If you have Death Cover that is higher than your TPD Cover, the Death and TPD occupation loading will apply to your Death Cover but only up to the amount of Death Cover that is equal to your TPD Cover. The amount of Death Cover that is higher than your TPD Cover will be subject to the Death only occupation loading.

For example:

John has \$500,000 in Death Cover and \$200,000 in TPD Cover and has a Manual occupation category. His Death Cover is higher than his TPD Cover.

John will need to note down the occupation loading that applies, and calculate premiums accordingly.

Occupation loading that applies to his Death Cover of \$200,000 and TPD Cover of \$200,0000 - 200%

Occupation loading that applies to his additional Death Cover \$300,000 - 170%

Australian Ethical



Contact us

Phone: 1800 021 227

 ${\bf Email:} \quad \underline{members@australian ethical.com.au}$

Web: australianethical.com.au

Post: Locked Bag 20013, Melbourne VIC 3001